September 3, 2007 Updated October 22, 2007 800-424-2432





360°® Classroom Furniture	General Information	2	
	Torsion® Seat	4	
	Dorsal® Seat	8	
	Wood Seat	12	
	Accessories	14	
Intellect® Classroom Furniture	General Information	16	
	Chairs	18	
	Desks	20	
	Two-Student Tables	26	
	Double-Entry Desks	28	
	Compact Double-Entry Desks	30	
	Accessories	32	
ntellect® Activity Tables	General Information	34	
	Intellect® Activity Tables	36	
	Legs and Accessories	42	
Oorsal® 1090 Chairs	General Information	44	
	Unupholstered - Armless and Tablet Arm	46	
	Unupholstered - Oversized and Laptop Tablet Arm	48	
	Upholstered - Armless and Tablet Arm	50	
	Upholstered - Oversized and Laptop Tablet Arm	52	
Dorsal® Student Desk	General Information	54	
	Upholstered	56	
	Unupholstered	58	
lvy League™ Classroom Furniture	General Information	60	
	Series 10 Posture Chairs	64	
	Series 20 Open-Front Desk	66	
	Series 30 Lift-Lid Desk	68	
	Series 40 Study Desk	70	
	Series 50 Laminate Top Desk	72	
	Series 56 Combination Chair/Desk	74	
	Series 58 Double-Entry Desk	76	
	Series 61 Combination Chair/Desk	78	
	Series 90 Tablet Arm Chair	80	
	Series ST Stools	82	
	Series TC Teacher's Chairs	84	
vy League™ Plus Classroom Furniture	General Information	86	
	Series 10 - Posture Chairs	88	
	Series TC -Teacher's Chairs	90	
vy League™ Max Classroom Furniture		92	
	Series 56 Combination Chair/Desk	94	
	Series 58 Double-Entry Desk	96	
	Series 61 Combination Chair/Desk	98	
	Series 90 Tablet Arm Chair	100	
Index	Index	102	

#### General Information



Torsion® Seat (360T)



Dorsal® Seat (360D)



Wood Seat (360W)

Features			
High-pressure laminate top	•	•	•
14-gauge steel frame	•	•	•
Weight activated rear rollers	•	•	•
Depth adjustable top	•	•	•
Height adjustable seat	•	•	•
Swivel seat	•	•	•
Articulating back rest	•	•	
Upholstered option	•	•	
Auto seat return option	•	•	•
Accepts book box (square or rect tops only)	•	•	•
Dimensions			
Overall width	24"	24"	24"
Overall depth - with rectangular top	38" - 42"	38.25" - 42.25"	36" - 40"
Overall depth - with square & round top	40" - 44"	40.25" - 44.25"	38" - 42"
Worksurface height	30"	30"	30"
Worksurface dimensions - rectangular	24"W x 20"D	24"W x 20"D	24"W x 20"D
Worksurface dimensions - square	24"W x 24"D	24"W x 24"D	24"W x 24"D
Worksurface dimensions - round	24" diameter	24" diameter	24" diameter
Seat height	16" - 20.5"	16.5" - 21"	14.25" - 18.75"
Seat dimensions	18"W x 18"D	19"W x 17 1/2"D	17-1/2"W x 16"D
Belly distance - with rectangular top	13.5" - 17.5"	13.5" - 17.5"	12" - 16"
Belly distance - with square & round top	11.5" - 15.5"	11.5" - 15.5"	10" - 14"

#### **SPECIFICATIONS**

#### Torsion® Seat

#### Seat and Backrest

Seats and backrests are molded compound curved polypropylene with a textured finish. Seat is two-piece construction. Upholstered chairs have partially exposed polypropylene surfaces. Fabric is upholstered over 9/16" foam on the backrest and 15/16" on the seat.

#### **Backrest Supports**

Two die-cast aluminum backrest supports attach the backrest to the Torsion® mechanism. A steel tube is cast into each backrest support for added strength.

#### Torsion® Mechanism

The back flex is achieved by the Torsion® mechanism. It consists of two flat torsion springs captured at both ends by brass bushings which in turn engage with the backrest supports. The Torsion® mechanism creates gradually increasing resistance over the full

12° of back flex.

#### Desian

Designed by Giancarlo Piretti and manufactured in the USA by Krueger International, Inc. under license from Pro-Cord S.p.A.

#### Dorsal® Seat

#### Seat and Back

Two-piece injection-molded thermoplastic seat and backrest with textured seat and backrest surface, on front only. Seat and backrests are joined by a maintenance-free steel hinge with integral spring mechanism. The hinge to be covered with high-strength plastic bellows. Upholstered chairs have fabric covered, extra thick, soft foam backrest and seat cushions fastened to an inner shell. Four molded-in sills on underside of seat attach to spider with hi-lo screws.

#### Design

Designed and developed by Emilio Ambasz and Giancarlo Piretti for OPENArk B.V.

Manufactured in the USA by Krueger International, Inc. under license from OPENArk B.V. Dorsal® is a registered trademark of OPENArk B.V. and is used under license by Krueger International, Inc.

## C.O.M Testing and Production Requirements

Not all materials are suitable for upholstering Torsion® or Dorsal® seats. A 1 yd. x 54" sample must be submitted and approved prior to acceptance of an order. If the fabric is directional in pattern or weave, the direction must be indicated on the submitted sample, and additional yardage may be requested.

Test samples must be sent to:

KI

Attn: C.O.M. Specialist 1330 Bellevue Street Green Bay, WI 54302

#### Wood Seat

Seat construction shall consist of a formed,

maple species wood laminate seat with handle and book bag hook geometry incorporated into the back of the shell. Attachment hardware shall be flush mounted with top surface for comfort.

#### Seat Height Adjustment

Seat height adjustment shall be available via pneumatic cylinder. Lever-controlled pneumatic height adjustment has infinite height selection within the range. Seat swivel shall be standard. An optional auto height, auto return cylinder is lever-controlled pneumatic height adjustment with infinite height selection within a range and returns seat to the highest forward position when unoccupied, leaving an orderly look to any room.

#### Worksurface

Worksurface construction shall be 3/4", 45# density, MDF worksurface with .030' laminate, .020" paper backer, and 74P PVC edge. Square and rectangular worksurfaces shall have comfort curve on user side and 1.5" radius corners. Tops are predrilled.







Wire Book Rack (360WBR)

**Plastic Book Box** (360PBR)

Dimensions		
Overall width	23"	23"
Overall depth	12"	12"
Worksurface height	4"	4"

Worksurface depth adjustment shall allow for 4" of belly room adjustment via holes in the spider plate and metal inserts in the worksurface

#### Frame

Desk frame shall consist of one unitized welded frame consisting of a 1.00" x 3.00" x 14gauge elliptical steel tube, 1.75" OD x 14gauge round steel tubing, 13 ga. formed pipe, and a 0.250" thick steel plate. The 13 ga. steel tube is formed to a taper to accept the pneumatic cylinder for the seat.

#### Front and Rear Rollers

Front and rear rollers embedded in a grey TPU overmold to reduce floor marring. Front roller orientation with die-cast aluminum housing shall allow wheelbarrow type movement of desk when seat is lifted. Weight-activated rear roller orientation in die diecast aluminum housing shall allow desk rotation around worksurface column. Rear rollers compress when desk is occupied transferring the weight

to three glides preventing movement. Glides will have a non-skid grey base.

#### **Finishes**

Metal surfaces are finished with baked-on, electrostatically-applied, 30 sheen epoxy powder coating.

#### Wire Book Rack

Wire book rack construction is of .250" diameter steel wire.

#### **Plastic Book Box**

Plastic book box construction is of .150" thick thermal-formed polystyrene.

#### INFORMATION

**Warranty** See Terms for general information.

Torsion® Seat

		MODEL N	UMBER								
	Features	Basic Model	Top Shape	Worksurface Height	Frame Color	Seat & Back Color	Laminate Color	Edge Color	Carton Code	Upholstery Color	Approx. Packaged Weight
	Polypropylene Upholstered	360TP/AR 360TU/AR		30							52# 54#
360TP 360TU 360° Torsion® Auto Height, Auto Return Seat											
Seats automatically return to the max height and forward position when unoccupied Seats are pneumatically adjustable from 16 to 20.5" Tops are adjustable 4" forward or backward in 1" increments via four screws											
<ul> <li>Tops are fixed height @ 30"</li> <li>Tops are edge banded with a durable 74P PVC edging</li> <li>Choose from square (24x24"), rectangle (20x24"), and round (24") tops</li> </ul>	Dalvasandasa	20070/00		20							FO.
<ul> <li>360° Torsion® Standard Swivel Seat</li> <li>Seats are pneumatically adjustable from 15.5 to 20.75"</li> <li>Tops are adjustable 4" forward or backward in 1" increments via four screws</li> <li>Tops are fixed height @ 30"</li> </ul>	Polypropylene Upholstered	360TP/SS 360TU/SS		30							52# 54#
<ul> <li>Tops are edge banded with a durable 74P PVC edging</li> <li>Choose from square (24x24"), rectangle (20x24"), and round (24") tops</li> </ul>		1	1	1	1	1	1	l	1	1	
			B	•	•	•	•	G	•	•	

#### **HOW TO ORDER**

Indicate the following information on order form:

- 1. Quantity of each item.
- 2. Model number, including options. See "How To Build a Model Number".
- 3. Any special service required.

Note: • The indicates that a choice is required.

• The absence of the choice is required.

#### **HOW TO BUILD A MODEL NUMBER**

- A Select basic model.
- B Select top shape.

RD	= Round 24" diameter
RT	= Rectangle 20" x 24"
SO.	= Square 24" x 24"

- Select worksurface height.

  30 = 30" high
- Select frame color. Refer to color addendum at ki.com or in KI Price List or KI Fabrics & Finishes binder.
- Select seat and back color. Refer to color addendum at ki.com or in KI Price List or KI Fabrics & Finishes binder.

- Select laminate color.
   Refer to color addendum at ki.com or in KI Price List or KI Fabrics & Finishes binder.
- Select edge color.
  Refer to color addendum at ki.com or in KI Price List or KI Fabrics & Finishes binder. Edge color offerings are based on edge style selections.
- Select carton code.

i	CTN	= Cartoned; add \$22
	NP	= No packaging

Select upholstery grade/color.
 Refer to Upholstery Fabric cards in the KI Fabrics & Finishes binder

#### INFORMATION

## C.O.M. Testing and Production Requirements

C.O.M. requirements is 5/8 yard per upholstered seat chair and 1 yard per upholstered seat and back chair of 54" wide non-directional fabric. For complete information on ordering C.O.M. see the KI Seating pricelist in the Ordering/C.O.M. and C.O.L. section.

# 14

## 360°® Classroom Furniture

Torsion® Seat

Delivered Pricing Unupholstered	Delivered Pricing Fabric Grade 1 & C.O.M.	Delivered Pricing Fabric Grade 2	Delivered Pricing Fabric Grade 3	Delivered Pricing Vinyl Group 2	Delivered Pricing Pallas Fabric Group P1	Delivered Pricing Pallas Fabric Group P2	Delivered Pricing Pallas Fabric Group P3	Delivered Pricing Pallas Fabric Group P4
\$ 490								
N/A	637	668	675	637	649	666	683	698
<b>*</b> 444								
\$ 441 N/A	588	619	626	588	600	617	634	649
IV/A	300	013	020	300	000	017	034	UHU

#### OPTIONS

### California TB133 Fire Safety Code

The above seating products can be manufactured using the appropriate flame-retardant materials for compliance to California Technical Bulletin 133. Add "FR" to end of model number.

Model=No Upholstery
Added Lead Time=1 weeks
Added List Price= \$55
Model=Upholstered
Added Lead Time=1 weeks
Added List Price= \$61

### SPECIAL SERVICES

#### **Special Carton Marking**

With specially marked information

N/C

#### Shipping

Ships **freight prepaid (delivered) f.o.b. Bonduel, Wisconsin 54107** factory. Freight class #125. Top requires 4-screw assembly on site. (See assembly instructions).

Torsion® Seat

		MODEL N	UMBER								
	Features	Basic Model	Top Shape	Worksurface Height	Frame Color	Seat & Back Color	Laminate Color	Edge Color	Carton Code	Upholstery Color	Approx. Packaged Weight
	Polypropylene Upholstered	360TP/AR 360TU/AR		30							52# 54#
360TP 360TU 360° Torsion® Auto Height, Auto Return Seat											
Seats automatically return to the max height and forward position when unoccupied Seats are pneumatically adjustable from 16 to 20.5" Tops are adjustable 4" forward or backward in 1" increments via four screws											
<ul> <li>Tops are fixed height @ 30"</li> <li>Tops are edge banded with a durable 74P PVC edging</li> <li>Choose from square (24x24"), rectangle (20x24"), and round (24") tops</li> </ul>	Dalvasandasa	20070/00		20							ro#
<ul> <li>360° Torsion® Standard Swivel Seat</li> <li>Seats are pneumatically adjustable from 15.5 to 20.75"</li> <li>Tops are adjustable 4" forward or backward in 1" increments via four screws</li> <li>Tops are fixed height @ 30"</li> </ul>	Polypropylene Upholstered	360TP/SS 360TU/SS		30							52# 54#
<ul> <li>Tops are edge banded with a durable 74P PVC edging</li> <li>Choose from square (24x24"), rectangle (20x24"), and round (24") tops</li> </ul>		1	1	1	1	1	1	l	1	1	
			B	•	•	•	•	G	•	•	

#### **HOW TO ORDER**

Indicate the following information on order form:

- 1. Quantity of each item.
- 2. Model number, including options. See "How To Build a Model Number".
- 3. Any special service required.

Note: • The indicates that a choice is required.

• The absence of the choice is required.

#### **HOW TO BUILD A MODEL NUMBER**

- A Select basic model.
- B Select top shape.

RD	= Round 24" diameter
RT	= Rectangle 20" x 24"
SO	= Square 24" x 24"

- Select worksurface height.

  30 = 30" high
- Select frame color.
  Refer to color addendum at ki.com or in KI Price List or KI Fabrics & Finishes binder.
- Select seat and back color.
   Refer to color addendum at ki.com or in KI Price List or KI Fabrics & Finishes binder.

- Select laminate color. Refer to color addendum at ki.com or in KI Price List or KI Fabrics & Finishes binder.
- Select edge color.
  Refer to color addendum at ki.com or in KI Price List or KI Fabrics & Finishes binder. Edge color offerings are based on edge style selections.
- Select carton code.

i	CTN	= Cartoned; add \$22
	NP	= No packaging

Select upholstery grade/color.
 Refer to Upholstery Fabric cards in the KI Fabrics & Finishes binder

#### INFORMATION

## C.O.M. Testing and Production Requirements

C.O.M. requirements is 5/8 yard per upholstered seat chair and 1 yard per upholstered seat and back chair of 54" wide non-directional fabric. For complete information on ordering C.O.M. see the KI Seating pricelist in the Ordering/C.O.M. and C.O.L. section.



rsinn® Seat

	Freight	Freight	Freight	Freight	Freight	Freight	Freight	Freight	
Freight	Excluded	Excluded	Excluded	Excluded	Excluded	Excluded	Excluded	Excluded	
Excluded	Pricing	Pricing	Pricing	Pricing	Pricing	Pricing	Pricing	Pricing	
Pricing	Fabric Grade	Fabric Grade	Fabric Grade	Vinyl Group	Pallas Fabric	Pallas Fabric	Pallas Fabric	Pallas Fabric	
Unupholstered	1 & C.O.M.	2	3	2	Group P1	Group P2	Group P3	Group P4	
\$ 411									
N/A	558	589	596	558	570	587	604	619	

N/A 509 540 547 509 521 538 555 570	\$ 362								
	N/A	509	540	E 17	509	521	538	FFF	570

#### OPTIONS

### California TB133 Fire Safety Code

The above seating products can be manufactured using the appropriate flame-retardant materials for compliance to California Technical Bulletin 133. Add "FR" to end of model number.

Model=No Upholstery
Added Lead Time=1 weeks
Added List Price= \$55
Model=Upholstered
Added Lead Time=1 weeks
Added List Price= \$61

### SPECIAL SERVICES

### **Special Carton Marking**

With specially marked information

N/C

#### Shipping

Ships freight excluded f.o.b. Bonduel, Wisconsin 54107 factory. Freight class #125. Top requires 4-screw assembly on site. (See assembly instructions).

Dorsal® Seat

	Seat & Back				
		Laminate	Edge	Carton	Upholstery
	Color	Color	Color	Code	Color
Polypropylene 360DP/AR 30					
Upholstered - Seat 360DU/AR/S 30					
Upholstered - Seat and back   360DU/AR/U   30					
360DP					
360DU					
360° Dorsal® Auto Height, Auto Return Seat					
Seats automatically return to the max     height and forward position when					
unoccupied					
• Seats are pneumatically adjustable from 16.5" to 21"					
Tops are adjustable 4" forward or					
backward in 1" increments via four screws					
Tops are fixed height @ 30" Tops are edge banded with a durable					
74P PVC edaina					
Choose from square (24x24"), rectangle (20x24"), and round (24") tops					
Polypropylene 360DP/SS 30					
360° Dorsal® Standard Swivel Seat  • Seats are pneumatically adjustable  Upholstered - Seat  360DU/SS/S  30					
from 16" to 21.25"  • Tops are adjustable 4" forward or  Upholstered - Seat and back 360DU/SS/U 30					
backward in 1" increments via four					
screws  Tops are fixed height @ 30"					
• Tops are edge banded with a durable 74P PVC edging					
Choose from square (24x24"), rectan-					
gle (20x24"), and round (24") tops					
		1	1	1	1
			G	•	•

#### **HOW TO ORDER**

Indicate the following information on order form:

- 1. Quantity of each item.
- Model number, including options. See
   "How To Build a Model Number".
- 3. Any special service required.

Note: • The indicates that a choice is required.

• The absence of the choice is required.

#### **HOW TO BUILD A MODEL NUMBER**

- A Select basic model.
- B Select top shape.

RD	= Round 24" diameter
RT	= Rectangle 20" x 24"
SO	= Square 24" x 24"

Select worksurface height.

**30** = 30" high

- Select frame color. Refer to color addendum at ki.com or in KI Price List or KI Fabrics & Finishes binder.
- Select seat and back color. Refer to color addendum at ki.com or in KI Price List or KI Fabrics & Finishes binder.

- Select laminate color. Refer to color addendum at ki.com or in KI Price List or KI Fabrics & Finishes binder.
- Select edge color.
  Refer to color addendum at ki.com or in KI Price List or KI Fabrics & Finishes binder. Edge color offerings are based on edge style selections.

Select carton code.

CTN = Cartoned; add \$22

NP = No packaging

 Select upholstery grade/color.
 Refer to Upholstery Fabric cards in the KI Fabrics & Finishes binder

#### INFORMATION

## C.O.M. Testing and Production Requirements

C.O.M. requirements is 5/8 yard per upholstered seat chair and 1 yard per upholstered seat and back chair of 54" wide non-directional fabric. For complete information on ordering C.O.M. see the KI Seating pricelist in the Ordering/C.O.M. and C.O.L. section.



Dorcal® Coat

Approx. Packaged Weight	Delivered Pricing Unupholstered	Delivered Pricing Fabric Grade 1 & C.O.M.	Delivered Pricing Fabric Grade 2	Delivered Pricing Fabric Grade 3	Delivered Pricing Vinyl Group 2	Delivered Pricing Pallas Fabric Group P1	Delivered Pricing Pallas Fabric Group P2	Delivered Pricing Pallas Fabric Group P3	Delivered Pricing Pallas Fabric Group P4
46#	\$ 475								
47#	N/A	567	586	592	567	609	635	654	671
48#	N/A	623	654	664	623	660	689	712	736

46#	\$ 426								
47#	N/A	518	537	543	518	560	586	605	622
48#	N/A	574	605	615	574	611	640	663	687

#### OPTIONS

### California TB133 Fire Safety Code

The above seating products can be manufactured using the appropriate flame-retardant materials for compliance to California Technical Bulletin 133. Add "FR" to end of model number.

Model=No Upholstery
Added Lead Time=1 weeks
Added List Price= \$40
Model=Upholstered
Added Lead Time=1 weeks
Added List Price= \$68

### SPECIAL SERVICES

### **Special Carton Marking**

With specially marked information

N/C

#### Shipping

Ships **freight prepaid (delivered) f.o.b. Bonduel, Wisconsin 54107** factory. Freight class #125. Top requires 4-screw assembly on site. (See assembly instructions).

Dorsal® Seat

		MODEL NUN	/IBER								
	Features	Basic Model	Top Shape	Worksurface Height	Frame Color	Seat & Back Color	Laminate Color	Edge Color	Carton Code	Upholstery Color	
	Polypropylene	360DP/AR		30							
	Upholstered - Seat	360DU/AR/S		30							
	Upholstered - Seat and back	360DU/AR/U		30							
360DP 360DU											
360° Dorsal® Auto Height, Auto Return Seat											
<ul> <li>Seats automatically return to the max height and forward position when</li> </ul>											
unoccupied • Seats are pneumatically adjustable											
from 16.5" to 21"  Tops are adjustable 4" forward or backward in 1" increments via four											
screws Tops are fixed height @ 30"											
<ul> <li>Tops are edge banded with a durable 74P PVC edging</li> </ul>											
• Choose from square (24x24"), rectangle (20x24"), and round (24") tops											
360° Dorsal® Standard Swivel Seat  • Seats are pneumatically adjustable from 16" to 21.25"  • Tops are adjustable 4" forward or	Polypropylene	360DP/SS		30							
	Upholstered - Seat	360DU/SS/S		30							
	Upholstered - Seat and back	360DU/SS/U		30							
backward in 1" increments via four screws											
<ul> <li>Tops are fixed height @ 30"</li> </ul>											
<ul> <li>Tops are edge banded with a durable 74P PVC edging</li> </ul>											
<ul> <li>Choose from square (24x24"), rectangle (20x24"), and round (24") tops</li> </ul>											
gio (Eone i ), ana rouna (E i ) topo											
		A	lacksquare	•	•		•	6	•	•	

#### **HOW TO ORDER**

Indicate the following information on order form:

- 1. Quantity of each item.
- Model number, including options. See
   "How To Build a Model Number".
- 3. Any special service required.

Note: • The indicates that a choice is required.

• The absence of the choice is required.

## HOW TO BUILD A MODEL NUMBER

- A Select basic model.
- B Select top shape.

RD	= Round 24" diameter
RT	= Rectangle 20" x 24"
SO	= Square 24" x 24"

- Select worksurface height.

  30 = 30" high
- Select frame color. Refer to color addendum at ki.com or in KI Price List or KI Fabrics & Finishes binder.
- Select seat and back color.
  Refer to color addendum at ki.com or in
  KI Price List or KI Fabrics & Finishes
  binder.

- Select laminate color. Refer to color addendum at ki.com or in KI Price List or KI Fabrics & Finishes binder.
- Select edge color.
  Refer to color addendum at ki.com or in KI Price List or KI Fabrics & Finishes binder. Edge color offerings are based on edge style selections.
- Select carton code.

CTN	= Cartoned; add \$22
NP	= No packaging

Select upholstery grade/color.
 Refer to Upholstery Fabric cards in the KI Fabrics & Finishes binder

#### INFORMATION

## C.O.M. Testing and Production Requirements

C.O.M. requirements is 5/8 yard per upholstered seat chair and 1 yard per upholstered seat and back chair of 54" wide non-directional fabric. For complete information on ordering C.O.M. see the KI Seating pricelist in the Ordering/C.O.M. and C.O.L. section.

# 14

## 360° Classroom Furniture

orcal® Coat

Approx. Packaged Weight	Freight Excluded Pricing Unupholstered	Freight Excluded Pricing Fabric Grade 1 & C.O.M.	Freight Excluded Pricing Fabric Grade 2	Freight Excluded Pricing Fabric Grade 3	Freight Excluded Pricing Vinyl Group 2	Freight Excluded Pricing Pallas Fabric Group P1	Freight Excluded Pricing Pallas Fabric Group P2	Freight Excluded Pricing Pallas Fabric Group P3	Freight Excluded Pricing Pallas Fabric Group P4
46#	\$ 396								
47#	N/A	488	507	513	488	530	556	575	592
48#	N/A	544	575	585	544	581	610	633	657

46#	\$ 347									
47#	N/A	439	458	464	439	481	507	526	543	
48#	N/A	495	526	536	495	532	561	584	608	

#### OPTIONS

### California TB133 Fire Safety Code

The above seating products can be manufactured using the appropriate flame-retardant materials for compliance to California Technical Bulletin 133. Add "FR" to end of model number.

Model=No Upholstery
Added Lead Time=1 weeks
Added List Price= \$40
Model=Upholstered
Added Lead Time=1 weeks
Added List Price= \$68

### SPECIAL SERVICES

### **Special Carton Marking**

With specially marked information

N/C

#### Shipping

Ships freight excluded f.o.b. Bonduel, Wisconsin 54107 factory. Freight class #125. Top requires 4-screw assembly on site. (See assembly instructions).

			MODEL N	IUMBER						
	MODEL	Features	Basic Model	Top Shape	Worksurface Height	Frame Color	Laminate Color	Edge Color	Carton Code	Approx. Packaged Weight
	360° Wood Auto Height, Auto Return Seat	Wood	360W/AR		30					42#
360W	<ul> <li>Seats automatically return to the max height and forward position when unoccu- pied</li> </ul>									
	<ul> <li>Seats are pneumatically adjustable from 14.25" to 18.75"</li> <li>Tops are adjustable 4" forward or backward in 1" increments via four screws</li> </ul>									
	Tops are fixed height @ 30" Tops are edge banded with a durable 74P PVC edging									
	Choose from square (24x24"), rectangle (20x24"), and round (24") tops     Seat natural maple finish									
-	360° Wood Standard Swivel Seat	Wood	360W/SS		30					42#
	<ul> <li>Seats are pneumatically adjustable from 13 75 - 19"</li> </ul>		, , , ,							
	<ul> <li>Tops are adjustable 4" forward or backward in 1" increments via four screws</li> <li>Tops are fixed height @ 30"</li> </ul>									
	<ul> <li>Tops are edge banded with a durable 74P PVC edging</li> <li>Choose from square (24x24"), rectangle (20x24"), and round (24") tops</li> <li>Seat natural maple finish</li> </ul>									
	·									
			A	₿	•	•		•	6	

#### **HOW TO ORDER**

Indicate the following information on order

- Quantity of each item.
   Model number, including options. See
   "How To Build a Model Number".
- 3. Any special service required.

Note: • The indicates that a choice is required.

 The absence of the indicates that no choice is required.

### HOW TO BUILD A MODEL NUMBER

- A Select basic model.
- B Select top shape.

RD	= Round 24" diameter
RT	= Rectangle 20" x 24"
SO	= Square 24" x 24"

- Select worksurface height. **30** = 30" high
- Select frame color. Refer to color addendum at ki.com or in KI Price List or KI Fabrics & Finishes binder.
- Select laminate color. Refer to color addendum at ki.com or in KI Price List or KI Fabrics & Finishes binder.

Select edge color. Refer to color addendum at ki.com or in KI Price List or KI Fabrics & Finishes binder. Edge color offerings are based on edge style selections.

**6** Select carton code.

**CTN** = Cartoned; add \$22 = No packaging

	Freight
Delivered Pricing	Excluded Pricing
\$ 443	\$ 364
\$ 394	\$ 315

### SPECIAL SERVICES

### **Special Carton Marking**

With specially marked information

Shipping
Ships freight excluded or freight prepaid (delivered) f.o.b. Bonduel, Wisconsin **54107** factory. Freight class #125. Top requires 4-screw assembly on site. (See assembly instructions).

		MODEL NUMBER	
	MODEL	Basic Model	Approx. Packaged Weight
	Wire Book Rack • Optional for all 360° square and rectangu-	360WBR	3#
	lar top units  • 23" x 12" x 4"		
	<ul><li>Field installable</li><li>Chrome Finish</li></ul>		
HRDPT			
	Plastic Book Box	360PBR	3#
	<ul> <li>Optional for all 360° square and rectangular top units</li> <li>23" x 12" x 4"</li> </ul>		
	Field installable		
HRDPT	Black finish only		
חמטרו			
		A	

## HOW TO ORDER

Indicate the following information on order

- form:
  1. Quantity of each item.
  2. Model number, including options. See "How To Build a Model Number".
  3. Any special service required.

Note: • The indicates that a choice is

•The absence of the choice is required.

### HOW TO BUILD A MODEL NUMBER



A Select basic model.

Freight Excluded Pricing

\$ 42

\$ 42

### SPECIAL SERVICES

### **Special Carton Marking**

With specially marked information

N/C

Shipping
Shipped assembled f.o.b. Bonduel,
Wisconsin 54107 factory. Freight class

General Information



Intellect® Desk

(ELD30)





ADA Desk (EDADA)



Intellect® Two- In Student Table E (ESDD3L30)



Intellect® Double-Entry Desk (ELDEBR)



Intellect® Compact Double-Entry Desk (EDTA)

				,		, ,
Features						
ABS seat and back	•				•	•
Solid Top		•		•	•	•
Rezilyte Top		•		•	•	
Laminate top		•	•	•	•	•
15-gauge elliptical steel frame	•	•	•	•	•	•
Stacking	•	•	•			
Available in four heights	•	•		•		
Accepts book box		•	•	•		
Overall Dimensions						
Width-small	15-1/4"	26"	36"	60"	26"	19-1/2"
Width-medium	17-1/2"					
Width-large	19-1/2"					
Width-extra large	19-1/2"					
Depth-small	16"	20-1/2"	24"	20-1/2"	38-1/2"	35-1/2"
Depth-medium	19-1/4"					
Depth-large	21-3/4					
Depth-extra large	22-1/2"					
Height-small	24"	22"	28-34"	22"	33"	33"
Height-medium	27-1/4"	24"		24"		
Height-large	30-1/2"	27"		27"		
Height-extra large	33"	30"		30"		
Seat height-small	12"				18"	18"
Seat height-medium	14"					
Seat height-large	16"					
Seat height-extra large	18"					
Top height		22-30"	28-34"		30"	30"

#### **SPECIFICATIONS**

#### Frames

Duplex nickel chrome plated or powder coated .75 x 1.5" o.d. x 15-gauge elliptical steel tubing.

#### Seat and Back

Solid, molded, 1/4" thick, ABS plastic attached to frame with screws.

#### Tops

Solid, molded ABS plastic with comfort curve along back edge, integral pencil grooves on each side. As with any large flat plastic surface, the support structure underneath may cause surface imperfections. Request samples for approval. Choose from solid tops, mold-in Rezilyte, or glue-in high pressure laminate tops. Rezilyte tops have a seamless transition between the decorative pattern and the ABS edges. (Rezilyte not available on Compact Double-Entry desk). Glue-in high-pressure vertical-grade laminate insert is bonded into recessed area on desk top and

has a shallow transition between laminate and the ABS edge. The center section of the Two-Student Table is black molded ABS plastic that seperates work areas and provides cable management.

#### **ADA Top**

Worksurface construction shall be 3/4". 45# high density particleboard core with 0.030" high pressure laminate top and phenolic backing sheet. Round vinyl T-mold edge. Radius corners with comfort curve along user side.

#### Glides

End glides shall be "soft" Santoprene to resist skidding and marring. Angled glides prevent tipping and act as a wall saver. Angled glides are made of two components - the glide body and the glide cap. The glide body is made of heavy-duty nylon plastic that fits securely over a plate that is welded to the frame. The standard glide features a warm grey molded bottom. The bottom is molded to the glide body for a secure bond. The glide bottom is also flat making the glides handed - LH & RH. Two

optional glides caps also available are nickelplated steel and embedded felt.

#### Chair and Double-Entry Handle

Ergonomically designed handles are located behind seat back on chair or either size double-entry desk. Made of black nylon.

#### **Book Box**

Optional solid, molded ABS plastic book box installs by sliding into integral steel track on underside of desk or two-student table (two book boxes can be used with the two-student table). Book box can be used as storage tote when removed from the unit. Stacks up to ten high. Can be used as a computer keyboard tray when in the extended position. Can be fitted with optional mouse tray.

#### Mouse Tray

Arced piece of solid, molded ABS plastic can be added to optional book box when used as keyboard tray. Slides side-to-side for either left- or right-handed use.





Intellect® Book Box (EBB)



Intellect® Mouse Tray (EMT)

Features		
ABS construction	•	•
Width	20"	18"
Depth	19"	6"
Height	4-1/4"	

#### INFORMATION

**Warranty**See Terms for general information.

				MODEL	NUMBEI	3			
		MODEL	Size	Basic Model	Frame Color	Seat & Back Color	Glides	Carton Code	Approx. Packaged Weight
		Chair  Seat and back constructed of ABS plastic Frame constructed of 15-gauge elliptical steel tubing Stacks six high Anti-tip wallsaver glides Glides, tube end caps and handle are black Available in four seat heights: 12", 14",	Small	EC12					12#
			Medium	EC14					14#
€			Large	EC16					16#
			Extra Large	EC18					17#
0			Extra Large with Book Basket	EC18BR					19#
EC									
		16", 18" • Model EC18BR includes book basket							
				A	B	•	•		

#### **HOW TO ORDER**

Indicate the following information on order

- Quantity of each item.
   Model number, including options. See
   "How To Build a Model Number".
- 3. Any special service required.

Note: • The indicates that a choice is required.

 The absence of the indicates that no choice is required.

#### HOW TO BUILD A MODEL NUMBER

- A Select basic model.
- **B** Select frame color.

Refer to color addendum at ki.com or in KI Price List or KI Fabrics & Finishes

Metallic frame color upcharge is 3% and chrome frame upcharge is 10% to list

• Select seat and back color. Refer to color addendum at ki.com or in KI Price List or KI Fabrics & Finishes binder.

Select glide option.

COIOOL	girao optioni.
GG	= Black w/grey bottom
SG	= Nickel-plated steel; add \$1
FG	= Embedded felt: add \$4

Select carton code.

CTN = Cartoned

NP = No packaging See list upcharge chart for carton pricing.

Model	List Upcharge Per Unit	Units /Carton
EC12	\$8	2
EC14	8	2
EC16	8	2
EC18	8	2
EC18BR	17	1



	ight
	luded
Prid	cing
\$	90
	90
	91
	94
	130

## SPECIAL SERVICES

### **Special Carton Marking**

With specially marked information

N/C

Shipping Shipped assembled f.o.b. Bonduel, Wisconsin 54107 factory. Freight class

Desks

MODEL NUMBER									
	MODEL	Size	Basic Model	Frame Color	Top Color	Surface Finish	Glides	Carton Code	Approx. Packaged Weight
ED	Standard Top Desk Top constructed of ABS plastic Frame constructed of 15-gauge elliptical steel tubing Stacks four high Anti-tip glides Glides and tube end caps are black Available in four heights: 22", 24", 27", 30" Accepts optional book box	Small Medium Large Extra Large	ESD22 ESD24 ESD27 ESD30						20# 21# 22# 23#
ED	Rezilyte Top Desk  Top constructed of ABS plastic with moldin Rezilyte material Frame constructed of 15-gauge elliptical steel tubing Stacks four high Anti-tip glides Glides and tube end caps are black Available in four heights: 22", 24", 27", 30" Accepts optional book box	Small Medium Large Extra Large	ERD22 ERD24 ERD27 ERD30						20# 21# 22# 23#
ED	High Pressure Laminate Top Desk Top constructed of ABS plastic with glue-in laminate insert Frame constructed of 15-gauge elliptical steel tubing Stacks four high Anti-tip glides Glides and tube end caps are black Available in four heights: 22", 24", 27", 30" Accepts optional book box	Small Medium Large Extra Large	ELD22 ELD24 ELD27 ELD30						20# 21# 22# 23#
			A	B	•	•			

#### **HOW TO ORDER**

Indicate the following information on order form:

- 1. Quantity of each item.
- Quantity of each item.
   Model number, including options. See "How To Build a Model Number".
- 3. Any special service required.

Note: • The indicates that a choice is required.

•The absence of the choice is required.

## HOW TO BUILD A MODEL NUMBER

A Select basic model.

**B** Select frame color.

Refer to color addendum at ki.com or in KI Price List or KI Fabrics & Finishes binder.

Metallic frame color upcharge is 3% and chrome frame upcharge is 10% to list price.

C Select top color.

Refer to color addendum at ki.com or in KI Price List or KI Fabrics & Finishes binder.

Select surface finish.
 Refer to color addendum at ki.com or in KI Price List or KI Fabrics & Finishes binder. Surface finish offerings are based on edge style selections.

Select glide option.

BG = Black nylon
SG = Nickel-plated steel; add \$1

Select carton code.

CTN = Cartoned

NP = No packaging

See list upcharge chart for carton pricing.

Model	List Upcharge /Unit	Units /Carton
ESD (all)	\$8	2
ELD (all)	8	2
ERD (all)	8	2

Freiç	ght
Excl	luded
Prici	sing state of the
\$	109
	109
	109
	109
\$	119
	119
	119
	119
	142
	142
	142
	142

### SPECIAL SERVICES

### **Special Carton Marking**

With specially marked information

N/C

Shipping
Shipped assembled f.o.b. Bonduel, Wisconsin 54107 factory. Freight class

Desks

			MODEL NUMBER						
	MODEL	Features	Basic Model	Frame Color	Top Color	Surface Finish	Glides	Carton Code	Approx. Packaged Weight
EDA	Standard Top Desk  Top constructed of ABS plastic  Frame constructed of 15-gauge elliptical steel tubing  Stacks four high Anti-tip glides  Glides and tube end caps are black  Accepts optional book box  Adjustable desk height range is 24"-30" in one-inch increments  Lower leg is always chrome	Adjustable	ESDA						25#
EDA	Rezilyte Top Desk  Top constructed of ABS plastic with moldin Rezilyte material Frame constructed of 15-gauge elliptical steel tubing Stacks four high Anti-tip glides Glides and tube end caps are black Accepts optional book box Adjustable desk height range is 24"-30" in one-inch increments Lower leg is always chrome	Adjustable	ERDA						25#
EDA	High Pressure Laminate Top Desk  Top constructed of ABS plastic with glue-in laminate insert  Frame constructed of 15-gauge elliptical steel tubing Stacks four high Anti-tip glides Glides and tube end caps are black Accepts optional book box Adjustable desk height range is 24"-30" in one-inch increments Lower leg is always chrome	Adjustable	ELDA						25#
			A	B	•	•		•	

#### **HOW TO ORDER**

Indicate the following information on order form:

- 1. Quantity of each item.
- Quantity of each item.
   Model number, including options. See "How To Build a Model Number".
- 3. Any special service required.

Note: • The indicates that a choice is required.

•The absence of the choice is required.

#### **HOW TO BUILD A MODEL NUMBER**

A Select basic model.

**B** Select frame color.

Refer to color addendum at ki.com or in KI Price List or KI Fabrics & Finishes binder.

Metallic frame color upcharge is 3% and chrome frame upcharge is 10% to list price.

Select top color.

Refer to color addendum at ki.com or in KI Price List or KI Fabrics & Finishes binder.

Select surface finish.
 Refer to color addendum at ki.com or in KI Price List or KI Fabrics & Finishes binder. Surface finish offerings are based on edge style selections.

Select glide option.

BG = Black nylon
SG = Nickel-plated steel; add \$1

Select carton code.

CTN = Cartoned

NP = No packaging

See list upcharge chart for carton pricing.

Model	List Upcharge /Unit	Units /Carton
ESD (all)	\$8	2
ELD (all)	8	2
ERD (all)	8	2



Freight
Excluded
Pricing

\$ 142

\$ 151

\$ 174

### SPECIAL SERVICES

### **Special Carton Marking**

With specially marked information

N/C

Shipping
Shipped assembled f.o.b. Bonduel,
Wisconsin 54107 factory. Freight class

		MODEL NUMBER							
	MODEL	Features	Basic Model	Frame Color	Surface Finish	Edge Color	Glides	Carton Code	Approx. Packaged Weight
EDADA	Laminate Top ADA Desk  Top constructed of 3/4" solid core with 0.030" high pressure laminate and phenolic backer  Frame constructed of 15-gauge elliptical steel tubing  Stacks four high Anti-tip glides Glides and tube end caps are black Adjustable desk height range is 28"-34" in one-inch increments  Lower leg is always chrome Inside leg clearance is 30" right to left Accepts optional book box	Adjustable	EDADA	•	•	•	•	•	35#

#### **HOW TO ORDER**

Indicate the following information on order

- 1. Quantity of each item.
- 2. Model number, including options. See "How To Build a Model Number".
- 3. Any special service required.

Note: • The indicates that a choice is required.

 The absence of the indicates that no choice is required.

## **HOW TO BUILD A MODEL NUMBER**

- A Select basic model.
- **B** Select frame color.

Refer to color addendum at ki.com or in KI Price List or KI Fabrics & Finishes

Metallic frame color upcharge is 3% and chrome frame upcharge is 10% to list price.

• Select surface finish.

Refer to color addendum at ki.com or in KI Price List or KI Fabrics & Finishes binder. Surface finish offerings are based on edge style selections.

Select edge color. Refer to color addendum at ki.com or in KI Price List or KI Fabrics & Finishes binder. Edge color offerings are based on edge style selections.

Select glide option.

= Black nylon = Nickel-plated steel; add \$1

Select carton code.

**CTN** = Cartoned = No packaging

See list upcharge chart for carton pricing.

Model	List Upcharge /Unit	Units /Carton
EDADA (all)	\$10	2



Freight Excluded Pricing

\$ 218

### SPECIAL SERVICES

## **Special Carton Marking**

With specially marked information

N/C

Shipping
Shipped assembled f.o.b. Bonduel, Wisconsin 54107 factory. Freight class

Two-Student Tables

			MODEL N	JMBER					
	MODEL	Size	Basic Model	Frame Color	Top Color	Surface Finish	Glides	Carton Code	Approx. Packaged Weight
EDD	Standard Top Two-Student Table Top constructed of ABS plastic Frame constructed of 15-gauge elliptical steel tubing Anti-tip glides Glides, tube end caps and mid-section of top are black Available in four heights: 22", 24", 27", and 30" Accepts optional book box	Small Medium Large Extra Large	ESDD3L22 ESDD3L24 ESDD3L27 ESDD3L30						39# 41# 43# 45#
EDD	Rezilyte Top Two-Student Table  Top constructed of ABS plastic with moldin Rezilyte material  Frame constructed of 15-gauge elliptical steel tubing  Anti-tip glides  Glides, tube end caps and mid-section of top are black  Available in four heights: 22", 24", 27", and 30"  Accepts optional book box	Small Medium Large Extra Large	ERDD3L22 ERDD3L24 ERDD3L27 ERDD3L30						39# 41# 43# 45#
EDD	High Pressure Laminate Top Two-Student Table  • Top constructed of ABS plastic with glue-in laminate insert  • Frame constructed of 15-gauge elliptical steel tubing  • Anti-tip glides  • Glides, tube end caps and mid-section of top are black  • Available in four heights: 22", 24", 27", and 30"  • Accepts optional book box	Small Medium Large Extra Large	ELDD3L22 ELDD3L24 ELDD3L27 ELDD3L30						39# 41# 43# 45#
			A	$lackbox{lack}{lack}$	•				

#### **HOW TO ORDER**

Indicate the following information on order form:

- 1. Quantity of each item.
- Quantity of each item.
   Model number, including options. See "How To Build a Model Number".
- 3. Any special service required.

Note: • The indicates that a choice is required.

•The absence of the choice is required.

#### **HOW TO BUILD A MODEL NUMBER**

A Select basic model.

B Select frame color.

Refer to color addendum at ki.com or in KI Price List or KI Fabrics & Finishes binder.

Metallic frame color upcharge is 3% and chrome frame upcharge is 10% to list price.

Select top color.

Refer to color addendum at ki.com or in KI Price List or KI Fabrics & Finishes binder.

Select surface finish.
 Refer to color addendum at ki.com or in KI Price List or KI Fabrics & Finishes binder. Surface finish offerings are based on edge style selections.

Select glide option.

BG = Black nylon
SG = Nickel-plated steel; add \$1

Select carton code.

CTN = Cartoned

NP = No packaging

See list upcharge chart for carton pricing.

Model	List Upcharge Per Unit	Units /Carton
ESDD3L (all)	\$22	2
ELDD3L (all)	22	2
ERDD3L (all)	22	2



# Intellect® Classroom Furniture Two-Student Tables

Eroig	aht
Freigl Exclu	unded
Pricir	na
\$ 2	
	250
	250
	250
4	200
\$ 2	270
	270
	270
	270
\$ 3	316
	316
	316
	316

### SPECIAL SERVICES

### **Special Carton Marking**

With specially marked information

N/C

Shipping Shipped assembled f.o.b. Bonduel, Wisconsin 54107 factory. Freight class

Double-Entry Desks

				_				
		MODEL	NUMBEI	R .				
MODEL		Basic Model	Frame Color	Seat & Back Color	Top Color	Surface Finish	Carton Code	Approx. Packaged Weight
EDED	Standard Top Double-Entry Desk Top constructed of ABS plastic Seat & back constructed of ABS plastic Frame constructed of 15-gauge elliptical steel tubing Glides and tube end caps are black 18" seat height, 30" top height Belly room is 16"	ESDE						32#
	Standard Top Double-Entry Desk with Book Rack	ESDEBR						35#
EDED	Rezilyte Top Double-Entry Desk Top constructed of ABS plastic with moldin Rezilyte material Seat & back constructed of ABS plastic Frame constructed of 15-gauge elliptical steel tubing Glides and tube end caps are black 18" seat height, 30" top height Belly room is 16"	ERDE						32#
	Rezilyte Top Double Entry-Desk with Book Rack	ERDEBR						35#
EDED	High Pressure Laminate Top Double- Entry Desk  Top constructed of ABS plastic with glue-in laminate insert  Seat & back constructed of ABS plastic  Frame constructed of 15-gauge elliptical steel tubing  Glides and tube end caps are black  18" seat height, 30" top height  Belly room is 16"	ELDE						32#
	High Pressure Laminate Top Double Entry-Desk with Book Rack	ELDEBR						35#
		A	В	•	•			-

#### **HOW TO ORDER**

Indicate the following information on order form:

- 1. Quantity of each item.
- Quantity of each item.
   Model number, including options. See "How To Build a Model Number".
- 3. Any special service required.

Note: • The indicates that a choice is required.

•The absence of the choice is required.

#### HOW TO BUILD A MODEL NUMBER

- A Select basic model.
- B Select frame color.

Refer to color addendum at ki.com or in KI Price List or KI Fabrics & Finishes binder

Metallic frame color upcharge is 3% and chrome frame upcharge is 10% to list price.

- © Select seat and back color. Refer to color addendum at ki.com or in KI Price List or KI Fabrics & Finishes binder.
- Select top color. Refer to color addendum at ki.com or in KI Price List or KI Fabrics & Finishes binder.

Select surface finish. Refer to color addendum at ki.com or in KI Price List or KI Fabrics & Finishes binder. Surface finish offerings are based on edge style selections.

Select carton code.

CTN = Cartoned

NP = No packaging

See list upcharge chart for carton pricing.

Model	List Upcharge Per Unit	Units /Carton
ESDE	\$29	1
ESDEBR	29	1
ELDE	29	1
ELDEBR	29	1
ERDE	29	1
ERDEBR	29	1



# Intellect® Classroom Furniture Double-Entry Desks

Farith
Freight Excluded
Pricing
\$ 201
\$ 235
\$ 210
\$ 246
\$ 233
 A 070
\$ 270

### SPECIAL SERVICES

### **Special Carton Marking**

With specially marked information

N/C

Shipping Shipped assembled f.o.b. Bonduel, Wisconsin 54107 factory. Freight class

# Intellect® Classroom Furniture Compact Double-Entry Desks

	MODEL NUMBER							
	MODEL	Basic Model	Frame Color	Seat & Back Color	Top Color	Surface Finish	Carton Code	Approx. Packaged Weight
EDTA	Standard Top Compact Double-Entry Desk  Top constructed of ABS plastic Seat & back constructed of ABS plastic Frame constructed of 15-gauge elliptical steel tubing Glides and tube end caps are black 18" seat height, 30" top height Top measures 19.5"w x 15"d Belly room is 14-1/4"	ESDTA						29#
	Standard Top Compact Double-Entry Desk with Book Rack	ESDTABR						32#
EDTA	Laminate Top Compact Double-Entry Desk  Top constructed of ABS plastic Seat & back constructed of ABS plastic Frame constructed of 15-gauge elliptical steel tubing Glides and tube end caps are black 18" seat height, 30" top height Top measures 19.5"w x 15"d Belly room is 14-1/4"	ELDTA						29#
	Laminate Top Compact Double-Entry Desk with Book Rack	ELDTABR						32#
		A	B	•	•	•	•	

#### **HOW TO ORDER**

Indicate the following information on order

- 1. Quantity of each item.
- 2. Model number, including options. See "How To Build a Model Number".
- 3. Any special service required.

Note: • The indicates that a choice is required.

 The absence of the indicates that no choice is required.

#### HOW TO BUILD A MODEL NUMBER

- A Select basic model.
- **B** Select frame color.

Refer to color addendum at ki.com or in KI Price List or KI Fabrics & Finishes

Metallic frame color upcharge is 3% and chrome frame upcharge is 10% to list

- Select seat & back color. Refer to color addendum at ki.com or in KI Price List or KI Fabrics & Finishes binder.
- Select top color. Refer to color addendum at ki.com or in KI Price List or KI Fabrics & Finishes binder.

- Select surface finish. Refer to color addendum at ki.com or in KI Price List or KI Fabrics & Finishes binder. Surface finish offerings are based on edge style selections.

Model	List Upcharge Per Unit	Units /Carton
ESDTA	\$26	1
ESDTABR	26	1
ELDTA	26	1
ELDTABR	26	1

Select o	arton code.
CTN	= Cartoned
NP	= No packaging
See list	upcharge chart for carton pricing.



# Intellect® Classroom Furniture Compact Double-Entry Desks

Freight Excluded Pricing
\$ 177
\$ 211
A 400
\$ 188
A 000
\$ 223

### SPECIAL SERVICES

### **Special Carton Marking**

With specially marked information

N/C

Shipping Shipped assembled f.o.b. Bonduel, Wisconsin 54107 factory. Freight class

			UMBER	
	MODEL	Basic Model	Book Box Color	Approx. Packaged Weight
HRDPT	Book Box  Available for desks and two-student tables only  Can be used as book box, keyboard tray or tote Field retrofittable Accepts optional mouse tray - see below Accommodates keyboards up to 18.25" wide  19.82"w x 19.09"d x 4.20"h Field installs by sliding into built-in tracks Pulls out toward user for easy access to books and materials Constructed of ABS plastic	EBB		6#
HRDPT	Mouse Tray  Constructed of ABS plastic Slides into tracks molded into underside of book box Slides for right- or left-handed use Available in black only	EMT.ENBL	•	2#

### HOW TO ORDER

Indicate the following information on order

- 1. Quantity of each item.
  2. Model number, including options. See
  "How To Build a Model Number".
  3. Any special service required.

Note: • The indicates that a choice is

•The absence of the indicates that no choice is required.

### HOW TO BUILD A MODEL NUMBER

- A Select basic model.
- **B** Select book box color. Refer to color addendum at ki.com or in KI Price List or KI Fabrics & Finishes



Freight Excluded Pricing

\$ 36

### SPECIAL SERVICES

### **Special Carton Marking**

With specially marked information

N/C

Shipping Shipped assembled f.o.b. Bonduel, Wisconsin 54107 factory. Freight class

# Intellect® Activity Tables



Rectangular Table

**Square Table** 

**Round Table** 

Quarter (1/4) Round

Sixth (1/6) Round Table

**Kidney Shape Table** 

Features						
High-pressure laminate top	•	•	•	•	•	•
Round vinyl T-edge	•	•	•	•	•	•
Adjustable glides	•	•	•	•	•	•
Adjustable legs	•	•	•	•	•	•
Dimensions						
Height range	22 - 32"	22 - 32"	22 - 32"	22 - 32"	22 - 32"	22 - 32"
Width range	18 - 36"	36 - 48"	36 - 60"	24 - 30"	24 - 30"	48"
Length range	36 - 72"	36 - 48"	36 - 60"	56 - 64"	50 - 56"	72"



Laminate; 1-1/4" round vinyl bullnose edge; 2" radius corner (54B)

#### **SPECIFICATIONS**

1-1/8" thick high-density particleboard core with a .030 thick high-pressure laminate top and .028 thick phenolic backing sheet. Round vinyl T-mold edge. Generous 2" corner radius helps prevent sharp projections. Tops are pre-drilled.

#### Adjustable-Height Legs

1.04" x 1.79" OD 15-gauge elliptical steel tube welded to a heavy 11-guage steel plate. Top section of leg powder coat finish. Hybrid powder coating is electro-statically applied. Finish is chemical-resistant, hard, tough and mar-resistant. Telescoping lower section of 0.85" x 1.60" OD 15-gauge elliptical steel tube in bright chrome finish; locks with 1/4" screw in 1" increments in a 22"-32" height range. Legs fasten to top with #12-1" long Phillips head screws.

Swivel type adjustable glide with non-marring

floor contact insert. Glide has 3/4" adjustment range.

#### Book Box

Optional solid, molded thermoplastic polypropylene book box installs quickly to underside of the top with #12-1" Phillips head screws. Translucent finish helps provide safe environment while allowing for some degree of personal privacy. Molded-in pencil tray keeps items conveniently inside book box within easy reach, not on the floor or in the back of the book box. Measures 15" wide, 14" deep, and 4" high.

#### **Book Bag Hook**

Optional book bag hook formed from 1/4" solid wire rod quickly installs to underside of the top with #12-1" Phillips head screws. Chrome finish provides long lasting wear resistance.



# Intellect® Activity Tables General Information





Plastic Book Box

Book Bag Hook

Features		
Dimensions		
Height	4"	2 3/4"
Width	15"	3"
Depth	14"	2"

INFORMATION

**Warranty**See Terms for general information.

		MODEL NUMBER				
MODEL	AxB	Basic Model	Frame Color	Surface Finish	Edge Color	Approx. Packaged Weight
Rectangular Tables	18 x 60"	E1860/A	BL			60#
A B A	18 x 60"	E1860/ANS				60#
	18 x 84"	E1884/A	BL			75#
ETR	18 x 84"	E1884/ANS				75#
	20 x 36"	E2036/A	BL			45#
	20 x 36"	E2036/ANS				45#
	20 x 48"	E2048/A	BL			55#
	20 x 48"	E2048/ANS				55#
	20 x 60"	E2060/A	BL			65#
	20 x 60"	E2060/ANS				65#
	24 x 36"	E2436/A	BL			55#
	24 x 36"	E2436/ANS				55#
	24 x 48"	E2448/A	BL			60#
	24 x 48"	E2448/ANS				60#
	24 x 54"	E2454/A	BL			65#
	24 x 54"	E2454/ANS				65#
	24 x 60"	E2460/A	BL			70#
	24 x 60"	E2460/ANS				70#
	30 x 48"	E3048/A	BL			70#
	30 x 48"	E3048/ANS				70#
	30 x 60"	E3060/A	BL			85#
	30 x 60"	E3060/ANS				85#
	30 x 72"	E3072/A	BL			100#
	30 x 72"	E3072/ANS				100#
	36 x 60"	E3660/A	BL			100#
	36 x 60"	E3660/ANS				100#
	36 x 72"	E3672/A	BL			115#
	36 x 72"	E3672/ANS				115#
		A	B	•	•	

### HOW TO ORDER

Indicate the following information on order

- Quantity of each item.
   Model number, including options. See
   "How To Build a Model Number".
- 3. Any special service required.

Note: • The indicates that a choice is

 The absence of the indicates that no choice is required.

### HOW TO BUILD A MODEL NUMBER

- A Select basic model.
- **B** Select frame color. Refer to color addendum at ki.com or in KI Price List or KI Fabrics & Finishes
- Select surface finish. Refer to color addendum at ki.com or in KI Price List or KI Fabrics & Finishes binder. Surface finish offerings are based on edge style selections.
- Select edge color. Refer to color addendum at ki.com or in KI Price List or KI Fabrics & Finishes binder. Edge color offerings are based on edge style selections.



	Freight Excluded
Delivered Pricing	Pricing
\$ 241	\$ 196
268	223
277	225
304	252
220	185
247	211
232	195
258	221
255	214
281	241
242	203
268	230
262	213
289	240
275	223
302	250
276	232
303	259
287	233
314	260
310	252
337	279
333	270
360	297
330	268
357	295
357	290
384	317

### SPECIAL SERVICES

### **Special Carton Marking**

With specially marked information

Shipping Shipped knockdown f.o.b. (freight excluded) or freight prepaid f.o.b. (delivered) Tupelo, Mississippi 38804 factory. Freight class #85.

			MODEL N	MODEL NUMBER			
	MODEL	AxB	Basic Model	Frame Color	Surface Finish	Edge Color	Approx. Packaged Weight
्रिक स्वा	Square Tables	36 x 36"	E36S/A	BL			65#
A		36 x 36"	E36S/ANS				65#
$\frac{1}{B}$		48 x 48"	E48S/A	BL			90#
ETS		48 x 48"	E48S/ANS				90#
	Round Tables	36" Diameter	E36R/A	BL			60#
A A		36" Diameter	E36R/ANS				60#
ETC		48" Diameter	E48R/A	BL			85#
LIO		48" Diameter	E48R/ANS				85#
		60" Diameter	E60R/A	BL			125#
		60" Diameter	E60R/ANS				125#
			•	B	•	•	

### HOW TO ORDER

Indicate the following information on order

- Quantity of each item.
   Model number, including options. See "How To Build a Model Number".
- 3. Any special service required.

Note: • The indicates that a choice is

 The absence of the indicates that no choice is required.

### HOW TO BUILD A MODEL NUMBER

- A Select basic model.
- **B** Select frame color. Refer to color addendum at ki.com or in KI Price List or KI Fabrics & Finishes
- **©** Select surface finish. Refer to color addendum at ki.com or in KI Price List or KI Fabrics & Finishes binder. Surface finish offerings are based on edge style selections.
- Select edge color. Refer to color addendum at ki.com or in KI Price List or KI Fabrics & Finishes binder. Edge color offerings are based on edge style selections.



Delivered Pricing	Freight Excluded Pricing			
\$ 275	\$ 223			·
302	250			
279	235			
306	261			
\$ 288	\$ 234			
315	261			
347	282			
374	309			
452	367			
479	394			

### SPECIAL SERVICES

### **Special Carton Marking**

With specially marked information

Shipping Shipped knockdown f.o.b. (freight excluded) or freight prepaid f.o.b. (delivered) Tupelo, Mississippi 38804 factory. Freight class #85.

			MODEL NUMBER				
	MODEL	AxBxC	Basic Model	Frame Color	Surface Finish	Edge Color	Approx. Packaged Weight
C	Quarter (1/4) Round Tables	42 x 24 x 56" 42 x 24 x 56"	E424/A E424/ANS	BL			60# 60#
		48 x 30 x 64"	E430/A	BL			75#
ET4		48 x 30 x 64"	E430/ANS				75#
C	Sixth (1/6) Round Tables	45 x 24 x 50"	E624/A	BL			60#
		45 x 24 x 50"	E624/ANS				60#
B		51 x 30 x 56"	E630/A	BL			70#
ET6		51 x 30 x 56"	E630/ANS				70#
	Kidney Shape Tables	48 x 72"	E4872K/A	BL			120#
A		48 x 72"	E4872K/ANS				120#
ETK							
			A	lacksquare	•		

### HOW TO ORDER

Indicate the following information on order

- Quantity of each item.
   Model number, including options. See "How To Build a Model Number".
- 3. Any special service required.

Note: • The indicates that a choice is

 The absence of the indicates that no choice is required.

## HOW TO BUILD A MODEL NUMBER

- A Select basic model.
- **B** Select frame color. Refer to color addendum at ki.com or in KI Price List or KI Fabrics & Finishes
- **©** Select surface finish. Refer to color addendum at ki.com or in KI Price List or KI Fabrics & Finishes binder. Surface finish offerings are based on edge style selections.
- Select edge color. Refer to color addendum at ki.com or in KI Price List or KI Fabrics & Finishes binder. Edge color offerings are based on edge style selections.





Delivered Pricing	Freight Excluded Pricing	
\$ 280	\$ 235	
306	262	
298	248	
338	275	
\$ 277	\$ 233	
304	260	
295	248	
322	275	
\$ 522	\$ 424	
549	451	

### SPECIAL SERVICES

### **Special Carton Marking**

With specially marked information

Shipping Shipped knockdown f.o.b. (freight excluded) or freight prepaid f.o.b. (delivered) Tupelo, Mississippi 38804 factory. Freight class #85.

# Intellect® Activity Tables Legs and Accessories

			MODEL N	IUMBER	
	MODEL	SIZE	Basic Model	Frame Color	Approx. Packaged Weight
	Leg Set • Seam-welded tubular steel legs	22 - 32"	ETL	BL	15#
	Selt-leveling alides	22 - 32"	ETLNS		15#
	Upper leg is powder coated paint Lower leg is chromed 22" - 32" Adjustable height Priced set of four legs				
	22" - 32" Adjustable height     Priced set of four less				
	Friced Set of four legs				
ETL					
EIL					
	Plastic Book Box		EPB		3#
	<ul> <li>4" high x 14" deep x 15" wide</li> <li>Translucent finish</li> <li>Field installable</li> </ul>				
	Field installable				
ETBB					
	Book Bag Hook		EBH	СН	3#
	<ul><li>1/4" solid wire rod</li><li>Chrome finish</li></ul>				
ETBB	Field installable				
			A	B	

### HOW TO ORDER

Indicate the following information on order

- 1. Quantity of each item.
  2. Model number, including options. See
  "How To Build a Model Number".
  3. Any special service required.

Note: • The indicates that a choice is

•The absence of the indicates that no choice is required.

### HOW TO BUILD A MODEL NUMBER

- A Select basic model.
- **B** Select frame color.

Refer to color addendum at ki.com or in KI Price List or KI Fabrics & Finishes



# Intellect® Activity Tables Legs and Accessories

	Fre	eight
	Exc	cluded
Delivered P	ricing Pri	cing
\$ 63	\$	52
90		79
\$ 19		N/A
\$ 8		N/A

### SPECIAL SERVICES

### **Special Carton Marking**

With specially marked information

Shipping Shipped knockdown f.o.b. (freight excluded) or freight prepaid f.o.b. (delivered) Tupelo, Mississippi 38804 factory. Freight class #85.

## Dorsal® 1090 Chairs

General Information



Davas I @ 4000 Obain

	Dorsal® 1090 Chair Standard Size Tablet Arm	Dorsal® 1090 Chair Armless	Dorsal® 1090 Chair Oversized Tablet Arm	Dorsal® 1090 Chair Laptop Tablet Arm
Features				
18-gauge steel frame	•	•	•	•
Injection-molded thermoplastic seat and back	•	•	•	•
Flex back	•	•	•	•
Laminate tablet arm	•		•	•
Overall Dimensions				
Seat width	24"	21-1/2"	24"	24-1/2"
Seat depth	28"	21"	29-1/2"	29-1/2"
Seat clearance with unupholstered back	15-1/2"		15-1/2"	16-1/2"
Seat clearance with upholstered back	15"		15"	16"
Standard tablet arm	12-1/2" x 20-1/2"			
Oversized tablet arm			17" x 20-1/2"	
Laptop tablet arm				19" x 22-3/4"

Dawas | 4000 Ohair

Davas | @ 4000 Chair

Davas | 6 4000 Chair

### **SPECIFICATIONS**

### Frame

Powder coated 18-gauge 7/8" square tubular steel welded to two 14-gauge, 3/4" o.d. tubular steel set mounting members. A 14-gauge, 3/4" o.d. support is welded to the front legs.

### Shell

Two-piece injection-molded theremoplastic seat and back joined by a steel hinge with integral flex mechanism. Hinge covered by plastic bellows. Unupholstered chairs have a textured surface on the front of the seat and back. Upholstered chairs have thick foam back and seat cushions fastened to inner shell and covered with fabric.

### Tablet Arm

Standard tablet arms are 5/8" thick, high-density particleboard with laminate surface. Edges painted to match laminate. Oversized and laptop tablet arms are 5/8" thick 11-ply plywood core with laminate surface and clear coat edge.

### Glides

Steel or plastic glides.

### Book Rack

Solid steel rod construction. Rack inserts into stack button holes in front and rear legs.

### INFORMATION

## C.O.M. Testing and Production Requirements

Not all materials are suitable for upholstering this product. A 1 yard x 54" sample must be submitted and approved prior to acceptance of an order. If the fabric is directional in pattern or weave, the direction must be indicated on the submitted sample, and additional yardage may be requested.

Test samples must be sent to:

ΚI

Attn: C.O.M. Specialist 1330 Bellevue Street Green Bay, WI 54302



INFORMATION

**Warranty**See Terms for general information.

## Dorsal® 1090 Chairs

Unupholstered - Armless and Tablet Arm

			MODEL N	UMBER				
	MODEL	Features	Basic Model	Frame Color	Shell Color	Glides	Surface Finish	Approx. Packaged Weight
	Dorsal® 1090 Unupholstered Chairs	Armless	1090/NA					17#
	<ul> <li>Frame constructed of 18-gauge square tubular steel</li> </ul>	Standard Size - Fixed Left Hand	1090/LFX					25#
	<ul> <li>Two-piece seat and back constructed of</li> </ul>	Standard Size - Fixed Right Hand	1090/RFX					25#
	<ul><li>injection-molded thermoplastic</li><li>Back flexes with a steel hinge and integral</li></ul>	Standard Size - Flip-Up Left Hand	1090/LFL					25#
/ / /	spring mechanism  Hinge covered by plastic bellows  Available unupholstered, with upholstered seat or with upholstered seat and back	Standard Size - Flip-Up Right Hand	1090/RFL					25#
n //								
1090								
1000	Unupholstered seats and backs have tex- tured front surfaces							
	<ul> <li>Tablet arms available in three sizes</li> </ul>							
	<ul> <li>Standard and oversized tablet arms can be fixed or flip up</li> </ul>							
	плец от птр цр							
	Book Rack		45.0037					4#
	<ul><li>Optional</li><li>Chrome or painted to match frame</li></ul>							
Field installed								
			A	$lackbox{0}{lackbox{0}{\ }}$	•	•		

### **HOW TO ORDER**

Indicate the following information on order

- Quantity of each item.
   Model number, including options. See "How To Build a Model Number".
- 3. Any special service required.

Note: • The indicates that a choice is required.

 The absence of the indicates that no choice is required.

## **HOW TO BUILD A MODEL NUMBER**

- A Select basic model.
- **B** Select frame color. Refer to color addendum at ki.com or in KI Price List or KI Fabrics & Finishes binder.
- Select shell color. Refer to color addendum at ki.com or in KI Price List or KI Fabrics & Finishes binder.
- Select glide option. = Plastic = Steel
- Select tablet surface finish. Refer to color addendum at ki.com or in KI Price List or KI Fabrics & Finishes binder. Surface finish offerings are based on edge style selections.

### California TB133 Fire Safety Code

Products listed below meet the California TB133 Fire Safety Code standard. Add "FR" to model number. When specifying C.O.M., call (920) 468-2707 for testing requirements.

Model	Added	Added
	Lead Time	List Price
No Upholstery	1 week	\$36
Upholstered chairs	1 week	\$58



# Dorsal® 1090 Chairs Unupholstered - Armless and Tablet Arm

Delivered	Pricing
Delivereu	1 1161114

18

### **Special Carton Marking**

SPECIAL SERVICES

With specially marked information

Shipping Shipped assembled freight prepaid f.o.b. Green Bay, Wisconsin 54302 factory. Freight class #125.

## Dorsal® 1090 Chairs

Unupholstered - Oversized and Laptop Tablet Arm

			MODEL NUI	MBER				
	MODEL	Features	Basic Model	Frame Color	Shell Color	Glides	Surface Finish	Approx. Packaged Weight
	Dorsal® 1090 Unupholstered Chairs	Oversized - Fixed Left Hand	1090/0LFX					26#
	<ul> <li>Frame constructed of 18-gauge square tubular steel</li> </ul>	Oversized - Fixed Right Hand	1090/ORFX					26#
	Two-piece seat and back constructed of	Oversized - Flip-Up Left Hand	1090/0LFL					27#
	<ul><li>injection-molded thermoplastic</li><li>Back flexes with a steel hinge and integral</li></ul>	Oversized - Flip-Up Right Hand	1090/ORFL					27#
// \\	back nexes with a steer imige and integral spring mechanism     Hinge covered by plastic bellows     Available unupholstered, with upholstered seat or with upholstered seat and back     Unupholstered seats and backs have textured front surfaces     Tablet arms available in three sizes     Standard and oversized tablet arms can be fixed or flip up	Laptop - Flip-Up Left Hand	1090/LTLFL					28#
n		Laptop - Flip-Up Right Hand	1090/LTRFL					28#
1090								
1000								
	inca of hip ap							
	Book Rack		45.0037					4#
	<ul><li>Optional</li><li>Chrome or painted to match frame</li></ul>							
	Field installed							
			A	B	•	•		

### **HOW TO ORDER**

Indicate the following information on order

- 1. Quantity of each item.
- Quantity of each item.
   Model number, including options. See "How To Build a Model Number".
- 3. Any special service required.

Note: • The indicates that a choice is required.

• The absence of the choice is required.

## HOW TO BUILD A MODEL NUMBER

- A Select basic model.
- Select frame color. Refer to color addendum at ki.com or in KI Price List or KI Fabrics & Finishes binder.
- © Select shell color.
  Refer to color addendum at ki.com or in
  KI Price List or KI Fabrics & Finishes
  binder.
- Select glide option.
  P = Plastic
  S = Steel
- Select tablet surface finish.
   Refer to color addendum at ki.com or in
   KI Price List or KI Fabrics & Finishes
   binder. Surface finish offerings are based
   on edge style selections.

### California TB133 Fire Safety Code

Products listed below meet the California TB133 Fire Safety Code standard. Add "FR" to model number. When specifying C.O.M., call (920) 468-2707 for testing requirements.

Model	Added	Added
	Lead Time	List Price
No Upholstery	1 week	\$36
Upholstered chairs	1 week	\$58



# Dorsal® 1090 Chairs Unupholstered - Oversized and Laptop Tablet Arm

Delivered Pri	Pricing	
\$ 334		
334		
363		
363		
381		
381		

### SPECIAL SERVICES

### **Special Carton Marking**

With specially marked information

Shipping Shipped assembled freight prepaid f.o.b. Green Bay, Wisconsin 54302 factory. Freight class #125.

## Dorsal® 1090 Chairs

Upholstered - Armless and Tablet Arm

		MODEL NUM	BER					
	Features	Basic Model	Frame Color	Shell Color	Fabric Color	Glides	Surface Finish	Approx. Packaged Weight
	Armless - Seat	1090U/NA/S						17#
<b>发</b>	Armless - Seat and Back	1090U/NA/B						17#
	Standard Size - Fixed Left Hand - Seat	1090U/LFX/S						27#
	Standard Size - Fixed Left Hand - Seat and Back	1090U/LFX/B						28#
	Standard Size - Fixed Right Hand - Seat	1090U/RFX/S						27#
ш Ш	Standard Size - Fixed Right Hand - Seat and Back	1090U/RFX/B						28#
Ш 1090U	Standard Size - Flip-Up Left Hand - Seat	1090U/LFL/S						27#
Dorsal® 1090 Upholstered Chairs	Standard Size - Flip-Up Left Hand - Seat and Back	1090U/LFL/B						28#
Frame constructed of 18-gauge	Standard Size - Flip-Up Right Hand - Seat	1090U/RFL/S						27#
square tubular steel  Two-piece seat and back constructed	Standard Size - Flip-Up Right Hand - Seat and Back	1090U/RFL/B						28#
of injection-molded thermoplastic								
<ul> <li>Back flexes with a steel hinge and integral spring mechanism</li> </ul>								
<ul> <li>Hinge covered by plastic bellows</li> </ul>								
<ul> <li>Upholstered seats and backs have thick foam cushions</li> </ul>								
<ul> <li>Tablet arms available in three sizes</li> </ul>								
<ul> <li>Standard and oversized tablet arms can be fixed or flip up</li> </ul>								
Book Rack		45.0037						4#
<ul> <li>Optional</li> </ul>								
Chrome or painted to match frame     Field installed								
- Flore materieu								
		A	B	•	•		•	

### **HOW TO ORDER**

Indicate the following information on order form:

- 1. Quantity of each item.
- Model number, including options. See
   "How To Build a Model Number".
- 3. Any special service required.

Note: •The indicates that a choice is required.

• The absence of the choice is required.

### **HOW TO BUILD A MODEL NUMBER**

- A Select basic model.
- B Select frame color.
  Refer to color addendum at ki.com or in
  KI Price List or KI Fabrics & Finishes
  binder.
- Select shell color. Refer to color addendum at ki.com or in KI Price List or KI Fabrics & Finishes binder.
- Select fabric color. Refer to Vertical Fabric Pricing Addendum Refer to the upholstery Fabric Cards in the KI Fabrics & Finishes binder.
- Select glide option.

  P = Plastic

  Stepl

Select tablet surface finish.
 Refer to color addendum at ki.com or in KI Price List or KI Fabrics & Finishes binder. Surface finish offerings are based on edge style selections.

### California TB133 Fire Safety Code

Products listed below meet the California TB133 Fire Safety Code standard. Add "FR" to model number. When specifying C.O.M., call (920) 468-2707 for testing requirements.

Model	Added	Added
	Lead Time	List Price
No Upholstery	1 week	\$36
Upholstered chairs	1 week	\$58

### INFORMATION

## C.O.M. Testing and Production Requirements

C.O.M. requirements is 5/8 yard per upholstered seat chair and 1 yard per upholstered seat and back chair of 54" wide non-directional fabric. For complete information on ordering C.O.M. see the KI Seating pricelist in the Ordering/C.O.M. and C.O.L. section.



# Dorsal® 1090 Chairs Upholstered - Armless and Tablet Arm

N/A         \$ 312         \$ 329         \$ 337         \$ 352         \$ 378         \$ 399         \$ 418           N/A         362         405         412         407         436         460         485           N/A         420         439         445         462         488         507         524           N/A         468         507         517         513         542         565         589           N/A         420         439         445         462         488         507         524           N/A         468         507         517         513         542         565         589           N/A         468         507         517         513         542         565         589           N/A         439         457         463         481         505         523         543           N/A         439         457         463         531         560         583         608           N/A         439         457         463         481         505         523         543	Delivered Pricing Unupholstered	Delivered Pricing Fabric Grade 1 & C.O.M.	Delivered Pricing Fabric Grade 2	Delivered Pricing Fabric Grade 3	Delivered Pricing Pallas Fabric Group P1	Delivered Pricing Pallas Fabric Group P2	Delivered Pricing Pallas Fabric Group P3	Delivered Pricing Pallas Fabric Group P4
N/A       420       439       445       462       488       507       524         N/A       468       507       517       513       542       565       589         N/A       420       439       445       462       488       507       524         N/A       468       507       517       513       542       565       589         N/A       439       457       463       481       505       523       543         N/A       487       529       534       531       560       583       608	N/A	\$ 312	\$ 329	\$ 337	\$ 352	\$ 378	\$ 399	\$ 418
N/A     468     507     517     513     542     565     589       N/A     420     439     445     462     488     507     524       N/A     468     507     517     513     542     565     589       N/A     439     457     463     481     505     523     543       N/A     487     529     534     531     560     583     608	N/A	362	405	412	407	436	460	485
N/A     420     439     445     462     488     507     524       N/A     468     507     517     513     542     565     589       N/A     439     457     463     481     505     523     543       N/A     487     529     534     531     560     583     608	N/A	420	439	445	462	488	507	524
N/A 468 507 517 513 542 565 589 N/A 439 457 463 481 505 523 543 N/A 487 529 534 531 560 583 608	N/A	468	507	517	513	542	565	589
N/A 439 457 463 481 505 523 543 N/A 487 529 534 531 560 583 608	N/A	420	439	445	462	488	507	524
N/A 487 529 534 531 560 583 608	N/A	468	507	517	513	542	565	589
	N/A	439	457	463	481	505	523	543
N/A 439 457 463 481 505 523 543	N/A	487	529	534	531	560	583	608
	N/A	439	457	463	481	505	523	543
N/A 487 529 534 531 560 583 608	N/A	487	529	534	531	560	583	608

### SPECIAL SERVICES

### **Special Carton Marking**

With specially marked information

N/C

Shipping Shipped assembled freight prepaid f.o.b. Green Bay, Wisconsin 54302 factory. Freight class #125.

## Dorsal® 1090 Chairs

Upholstered - Oversized and Laptop Tablet Arm

MODEL NUMBER								
	Features	Basic Model	Frame Color	Shell Color	Glides	Surface Finish	Fabric Color	Approx. Packaged Weight
	Oversized - Fixed Left Hand - Seat	1090U/OLFX/S						28#
	Oversized - Fixed Left Hand - Seat and Back	1090U/OLFX/B						29#
	Oversized - Fixed Right Hand - Seat	1090U/ORFX/S						28#
	Oversized - Fixed Right Hand - Seat and Back	1090U/ORFX/B						29#
	Oversized - Flip-Up Left Hand - Seat	1090U/OLFL/S						29#
ш Ш	Oversized - Flip-Up Left Hand - Seat and Back	1090U/OLFL/B						30#
Ш 1090U	Oversized - Flip-Up Right Hand - Seat	1090U/ORFL/S						29#
Dorsal® 1090 Upholstered Chairs	Oversized - Flip-Up Right Hand - Seat and Back	1090U/ORFL/B						30#
Frame constructed of 18-gauge	Laptop - Flip-Up Left Hand - Seat	1090U/LTLFL/S						29#
square tubular steel  Two-piece seat and back constructed	Laptop - Flip-Up Left Hand -Seat and Back	1090U/LTLFL/B						30#
of injection-molded thermoplastic	Laptop - Flip-Up Right Hand - Seat	1090U/LTRFL/S						29#
<ul> <li>Back flexes with a steel hinge and integral spring mechanism</li> </ul>	Laptop - Flip-Up Right Hand - Seat and Back	1090U/LTRFL/B						30#
Hinge covered by plastic bellows								
<ul> <li>Upholstered seats and backs have thick foam cushions</li> </ul>								
<ul> <li>Tablet arms available in three sizes</li> </ul>								
<ul> <li>Standard and oversized tablet arms can be fixed or flip up</li> </ul>								
Book Rack		45.0037						4#
<ul> <li>Optional</li> </ul>								
Chrome or painted to match frame     Field installed								
1 lord motunou								
			$lackbox{lack}{lack}$	•	•		•	

### **HOW TO ORDER**

Indicate the following information on order form:

- 1. Quantity of each item.
- Model number, including options. See
   "How To Build a Model Number".
- 3. Any special service required.

Note: • The indicates that a choice is required.

• The absence of the choice is required.

### **HOW TO BUILD A MODEL NUMBER**

- A Select basic model.
- B Select frame color. Refer to color addendum at ki.com or in KI Price List or KI Fabrics & Finishes binder.
- Select shell color.
   Refer to color addendum at ki.com or in KI Price List or KI Fabrics & Finishes binder.
- Select glide option.

P = Plastic
S = Steel

Select tablet surface finish. Refer to color addendum at ki.com or in KI Price List or KI Fabrics & Finishes binder. Surface finish offerings are based on edge style selections. Select fabric color.
Refer to Vertical Fabric Pricing
Addendum
Refer to the upholstery Fabric Cards in
the KI Fabrics & Finishes binder.

### California TB133 Fire Safety Code

Products listed below meet the California TB133 Fire Safety Code standard. Add "FR" to model number. When specifying C.O.M., call (920) 468-2707 for testing requirements.

Added	Added
Lead Time	List Price
1 week	\$36
1 week	\$58
	Lead Time 1 week

### INFORMATION

## C.O.M. Testing and Production Requirements

C.O.M. requirements is 5/8 yard per upholstered seat chair and 1 yard per upholstered seat and back chair of 54" wide non-directional fabric. For complete information on ordering C.O.M. see the KI Seating pricelist in the Ordering/C.O.M. and C.O.L. section.



# Dorsal® 1090 Chairs Upholstered - Oversized and Laptop Tablet Arm

Delivered Pricing Unupholstered	Delivered Pricing Fabric Grade 1 & C.O.M.	Delivered Pricing Fabric Grade 2	Delivered Pricing Fabric Grade 3	Delivered Pricing Pallas Fabric Group P1	Delivered Pricing Pallas Fabric Group P2	Delivered Pricing Pallas Fabric Group P3	Delivered Pricing Pallas Fabric Group P4
N/A	\$ 428	\$ 445	\$ 450	\$ 468	\$ 494	\$ 513	\$ 532
N/A	474	506	523	520	550	572	597
N/A	428	445	450	468	494	513	532
N/A	474	506	523	520	550	572	597
N/A	456	472	481	497	521	541	560
N/A	501	547	554	548	577	602	625
N/A	456	472	481	497	521	541	560
N/A	501	547	554	548	577	602	625
N/A	472	490	497	514	538	559	578
N/A	518	563	568	565	593	617	641
N/A	472	490	497	514	538	559	578
N/A	518	563	568	565	593	617	641

\$ 18

### SPECIAL SERVICES

### **Special Carton Marking**

With specially marked information

N/C

Shipping Shipped assembled freight prepaid f.o.b. Green Bay, Wisconsin 54302 factory. Freight class #125.

General Information



Dorsal® Student Desk Unupholstered (DSD)

Features	
Polypropylene seat shell	•
Articulating backrest	•
Available upholstery	•
Powder coated finish	•
Tubular steel frame	•
Laminate surface	•
Adjustable glides	•
Dimensions	
Seat height	17-1/2"
Seat width	
Table width	23-3/4"
Table depth	18"
Table inclination	3°
Table edge to seat back	18"
Overall Dimensions	
Height	30-1/2"
Width	23-1/2"
Depth	35-1/4"

### **SPECIFICATIONS**

### Frame

Powder coated 14-gauge, 1-1/2" o.d. tubular steel. Floor cross brace is 1" x 2" x 14-gauge tubular steel. Frame under seat is 3/4" o.d x 14-gauge tubular steel.

### Shell

Unupholstered chairs have a matte thermoplastic shell with textured body-contact areas on the backrest and seat. Upholstered chairs have fabric-covered, extra thick, soft foam backrest and seat cushions fastened to an inner shell. Automatic mechanism governs backrest movement.

### Table

1" thick, Novoply™ particleboard core with high-pressure laminate surface and vinyl bullnose edge.

### Glides

Adjustable glide with steel-capped ends.

### Optional Book Rack

1/4" diameter welded wire construction. Chrome finish only. Factory Installed.

### INFORMATION

## C.O.M. Testing and Production Requirements

Not all materials are suitable for upholstering this product. A 1 yard x 54" sample must be submitted and approved prior to acceptance of an order. If the fabric is directional in pattern or weave, the direction must be indicated on the submitted sample, and additional yardage may be requested.

Test samples must be sent to:

ΚI

Attn: C.O.M. Specialist 1330 Bellevue Street Green Bay, WI 54302

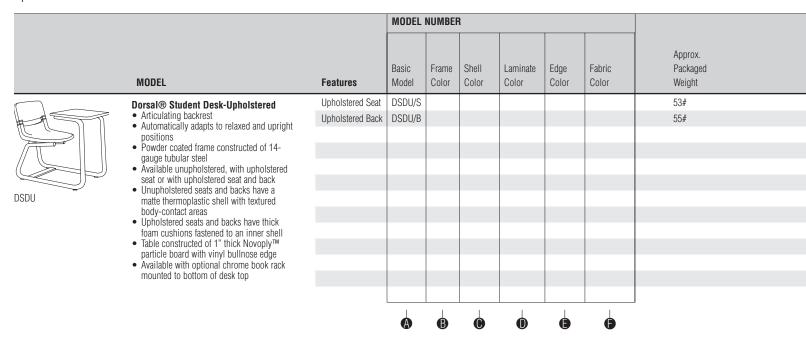


# Dorsal® Student Desk General Information

INFORMATION

**Warranty**See Terms for general information.

Upholstered



### **HOW TO ORDER**

Indicate the following information on order form:

- 1. Quantity of each item.
- Model number, including options. See
   "How To Build a Model Number".
- 3. Any special service required.

Note: • The indicates that a choice is required.

• The absence of the choice is required.

### **HOW TO BUILD A MODEL NUMBER**

- A Select basic model.
- Select frame color.
   Refer to color addendum at ki.com or in KI Price List or KI Fabrics & Finishes binder.
- Select shell color.
   Refer to color addendum at ki.com or in KI Price List or KI Fabrics & Finishes binder.
- Select laminate color. Refer to color addendum at ki.com or in KI Price List or KI Fabrics & Finishes binder.
- Select edge color.
   Refer to color addendum at ki.com or in KI Price List or KI Fabrics & Finishes binder.

Select fabric color.

Refer to Vertical Fabric Pricing
Addendum
Refer to the upholstery Fabric Cards in
the KI Fabrics & Finishes binder.

### California TB133 Fire Safety Code

Products listed below meet the California TB133 Fire Safety Code standard. Add "FR" to model number. When specifying C.O.M., call (920) 468-2707 for testing requirements. Black, Blue Grey, Warm Grey and Sand shells.

Model	Added	Added
	Lead Time	List Price
No Upholstery	1 week	\$37
Upholstered chairs	1 week	\$61

### INFORMATION

### Bookrack

Add "BR" to model number. Upcharge is \$18.00.

## C.O.M. Testing and Production Requirements

C.O.M. requirements is 5/8 yard per upholstered seat chair and 1 yard per upholstered seat and back chair of 54" wide non-directional fabric. For complete information on ordering C.O.M. see the KI Seating pricelist in the Ordering/C.O.M. and C.O.L. section.



Delivered Pricing Fabric Grade 1	Delivered Pricing Fabric Grade 2	Delivered Pricing Fabric Grade 3	Delivered Pricing Pallas Fabric Group P1	Delivered Pricing Pallas Fabric Group P2	Delivered Pricing Pallas Fabric Group P3	Delivered Pricing Pallas Fabric Group P4
\$ 671	\$ 689	\$ 696	\$ 713	\$ 737	\$ 756	\$ 778
718	762	767	764	793	816	842

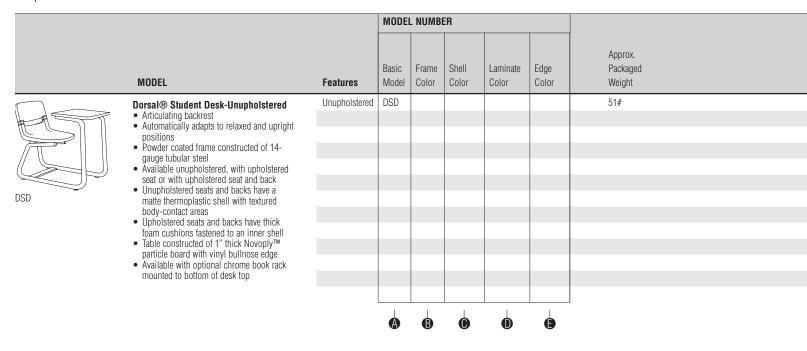
### SPECIAL SERVICES

### **Special Carton Marking**

With specially marked information

Shipping
Shipped assembled freight prepaid f.o.b.
Green Bay, Wisconsin 54302 factory. Freight class #125.

Unupholstered



### **HOW TO ORDER**

Indicate the following information on order form:

- 1. Quantity of each item.
- Model number, including options. See
   "How To Build a Model Number".
- 3. Any special service required.

Note: • The indicates that a choice is required.

•The absence of the choice is required.

### HOW TO BUILD A MODEL NUMBER

- A Select basic model.
- B Select frame color.

Refer to color addendum at ki.com or in KI Price List or KI Fabrics & Finishes binder.

Select shell color.

Refer to color addendum at ki.com or in KI Price List or KI Fabrics & Finishes binder.

Select laminate color.

Refer to color addendum at ki.com or in

Refer to color addendum at ki.com or in KI Price List or KI Fabrics & Finishes binder.

Select edge color.
 Refer to color addendum at ki.com or in KI Price List or KI Fabrics & Finishes

### California TB133 Fire Safety Code

Products listed below meet the California TB133
Fire Safety Code standard. Add "FR" to
model number. When specifying C.O.M., call
(920) 468-2707 for testing requirements. Black,
Blue Grey, Warm Grey and Sand shells.

Added	Added
Lead Time	List Price
1 week	\$37
1 week	\$61
	Lead Time 1 week

### INFORMATION

### Bookrack

Add "BR" to model number. Upcharge is \$18.00.

## C.O.M. Testing and Production Requirements

C.O.M. requirements is 5/8 yard per upholstered seat chair and 1 yard per upholstered seat and back chair of 54" wide non-directional fabric. For complete information on ordering C.O.M. see the KI Seating pricelist in the Ordering/C.O.M. and C.O.L. section.



**Delivered Pricing** 

\$ 581

### SPECIAL SERVICES

### **Special Carton Marking**

With specially marked information

Shipping
Shipped assembled freight prepaid f.o.b.
Green Bay, Wisconsin 54302 factory. Freight class #125.

## Ivy League™ Classroom Furniture

General Information



Series 10 Posture Chair (IL10R.18)



Series 20 Open-Front Desk (IL20R.30)



Series 30 Lift-Lid Desk (IL30R.30)



Series 40 Study-Top Desk (IL40R.30)



Series 50 Laminate Top Desk

Features					
Thermoset plastic seat and back	•				
Thermoset plastic top		•	•	•	
18-gauge steel frame	•	•	•	•	
16-gauge steel frame					
Adjustable height	•	•	•	•	
Book basket option	•			•	
Solid Core Top					•
ADA				•	
High-pressure laminate surface					•
Adjustable legs					•
Flat vinyl T-edge					•
Book bag hook					•
Book Tray (Optional)					•
Modesty Panel					•
Privacy sides					•

### SPECIFICATIONS CHAIRS - Posture Series 10 & Teacher's Series TC

### Frame

Chrome-plated 18-gauge, 1" o.d., non-swaged steel tubing.

### Seat & Back

Contoured 5/8" thick, solid, molded thermoset plastic attached to frame with screws.

Glides - Posture Chair Series 10 Swivel-type steel glides (nylon optional).

**Casters - Teacher's Chair Series TC** 2" diameter dual-wheel type.

**Arms - Teacher's Chair Series TC** 1/2" wide molded firm plastic foam on 18-gauge, 1" o.d. steel support welded to frame.

### **Underseat Book Rack-Series 10**

Chrome plated 9.5mm dia. solid steel wire with four solid 8mm dia. wire crossbraces. Attached with two 3/16" high strength steel

rivets in rear legs. Measures 13" x 16".

**Underseat X-Bracing Series 10** 8-gauge, 1/2" o.d. tubing.

## DESKS - Series 20, Series 30 and Series 40

### Frame

Chrome-plated 18-gauge, 1" o.d., non-swaged steel tubing with 18-gauge, 3/4" o.d. u-shaped lower brace welded to legs.

### Top

Solid, molded thermoset plastic w/ rounded edges & pencil groove or high-density particleboard core covered with .030" high-pressure laminate top and .020" phenolic backing sheet w/ sealed clear lacquer edge. 18"x24"x5/8". IL40 ADA top measures 20"x36.5"x5/8".

### Glides

Swivel-type steel glides (nylon optional).

### Open-Front Book Box - Series 20

One-piece, 20-gauge cold-rolled steel with embossed sides and bottom. 22" x 15-1/4" x 4-3/4"

### Lift-Lid Book Box - Series 30

One-piece, 20-gauge cold-rolled steel. Fulllength hinge. Two self-balancing lid supports. Interior dimensions = 22-1/4" x 15-1/4" x 5"

### Book Basket - Series 40

Chrome plated 7mm dia. solid steel wire attached to underside of top with eight #10 x 5/8" SMPTH - Zinc screws.

### Translucent Book Box - Series 40

Optional solid, molded thermoplastic polypropylene book box. Translucent finish helps provide safe environment while allowing for some degree of personal privacy. Moldedin pencil tray keeps items conveniently inside book box within easy reach, not on the floor or in the back of the book box. Measures 15" wide, 14" deep, and 4" high.

### **LAMINATE TOP DESK - Series 50**

### ops

7/8" thick high-density particleboard core with 0.030" high-pressure laminate top and phenolic backing sheet predrilled to accept frame.

### rame

1.25" OD 18 gauge seam welded tubular steel legs. Telescoping lower section of tubular steel in bright chrome finish; locks with set screw in 1" increments from 22"-32". Side legs assemblies with 14 gauge perforated side aprons and book bag hook. Front modesty panel made from 14 gauge steel with patented interlocking teeth to fit in leg.

### **Book Tray**

16 gauge hemmed steel with tabs to attach to side aprons with screws.

### **Shipping**

Desks will ship k.d. and book trays will ship 4 trays per carton.

## Ivy League™ Classroom Furniture











Series 56 Combination Chair/Desk (IL56)

Series 58 Double-Entry Sled Base Desk (IL58.18.BR)

Series 61 Combination Chair/Desk (IL61)

Series 66 Combination Chair/Desk (IL66)

Series 90 Tablet Arm Chair (IL90.R.18)

Features					
Thermoset plastic seat and back	•	•	•	•	•
Thermoset plastic top	•	•	•	•	•
19-gauge steel frame					•
16-gauge steel frame	•		•	•	
16-gauge frame with 11-gauge base		•			
Book basket option	•	•	•	•	•

### **COMBINATION CHAIR/DESK - Series** 56,61,66

### Frame

Chrome-plated 16-gauge, 1" o.d. side and back. Legs are 16-gauge, 1-1/4" o.d. Series 61 and Series 66 have a support brace of chrome-plated 16-gauge, 1" o.d. steel tubing.

Contoured 5/8" thick, solid, molded thermoset plastic attached to frame with screws.

Solid, molded thermoset plastic with rounded edges with pencil groove. 18" x 24" x 5/8". Angled or flat options.

### Glides

Swivel-type steel glides (nylon optional).

### **Underseat Book Basket**

Chrome plated 7mm dia, solid steel wire attached with four 3/16" high strength steel rivets to underside of chair frame. 11" L x 12" W x 8.5" H.

### DOUBLE-ENTRY SLED BASE DESK -Series 58

### Base Frame

Chrome-plated 11-gauge, 1-1/8" o.d. steel tubing.

### **Back Frame**

Chrome-plated 16-gauge, 1" o.d. steel tubing.

### Seat & Back

Contoured 5/8" thick, solid, molded thermoset plastic attached to frame with screws.

Solid, molded thermoset plastic with rounded edges with pencil groove. 18" x 24" x 5/8".

### Glides

Steel or nylon glides available (4 per unit).

### **Underseat Book Basket**

Chrome plated 7mm dia. solid steel wire attached with four 3/16" high strength steel rivets to underside of chair frame. 11"L x 12"W x 8.5"H.

### **TABLET ARM CHAIR - Series 90**

### Frame

Chrome-plated 18-gauge, 1" o.d. steel tubing. Tablet arm support frame is 16-gauge, 1" o.d. steel tubing

### Seat and Back

Contoured 5/8" thick, solid, molded thermoset plastic attached to frame with screws.

### **Tablet Arm**

Contoured 5/8" thick, solid, molded thermoset plastic attached to frame with screws. Left- or right-handed units. 14" x 19" x 26".

Swivel-type steel glides (nylon optional).

### **Underseat Book Rack**

Chrome plated 9.5mm dia. solid steel wire with four solid 8mm dia. wire crossbraces. Attached with two 3/16" high strength steel rivets in rear legs. Measures 13" x 16".

### INFORMATION

### Warranty

See Terms for general information.

# Ivy League<sup>™</sup> Classroom Furniture General Information



Series ST Stools (ILST.18)



Series TC Teacher's Chair (ILTCC.18)

### Features Thermoset plastic seat and back Thermoset plastic top 19-gauge steel frame 18-gauge steel frame

### **SPECIFICATIONS** CHAIRS - Teacher's Series TC

Chrome-plated 18-gauge, 1" o.d., nonswaged steel tubing.

### Seat & Back

Contoured 5/8" thick, solid, molded thermoset plastic attached to frame with screws.

### Glides - Posture Chair Series 10

Swivel-type steel glides. Optional swivel-type nylon glides.

### Casters - Teacher's Chair Series TC

2" diameter dual-wheel type.

### Arms - Teacher's Chair Series TC

1/2" wide molded firm plastic foam on 18gauge, 1" o.d. steel support welded to frame.

### Underseat Book Rack-Series 10

Chrome plated 9.5mm dia. solid steel wire with four solid 8mm dia. wire crossbraces. Attached with two 3/16" high strength steel

rivets in rear legs. Measures 13" x 16".

### STOOL - Series ST

### Frame

Two chrome-plated 19-gauge, 7/8" o.d. steel tubing leg sections are crossed and welded to 7-gauge, 5-3/4" square plate. A footrest ring made of 18-gauge, 5/8" o.d. steel tubing is welded to each leg.

Contoured 5/8" thick, solid, molded thermoset plastic attached to frame with screws. 13"

Swivel-type steel glides. Optional swivel-type nylon glides.



# Ivy League<sup>™</sup> Classroom Furniture General Information

INFORMATION

**Warranty**See Terms for general information.

# Ivy League™ Classroom Furniture Series 10 Posture Chairs

	MODEL Size		MODEL NUMBER					
			Basic Model	Frame Color	Seat & Back Color	Glides	Carton Code	Approx. Packaged Weight
	Series 10 Chair	Small	IL10R.12					14#
	<ul> <li>Seat and back constructed of thermoset plastic</li> </ul>	Medium	IL10R.14					14#
	Frame constructed of 18-gauge steel     Spirital translated alider	Large	IL10R.16					18#
	<ul><li>Swivel-type steel glides or nylon glides</li><li>Available in four seat heights or with</li></ul>	Extra Large	IL10R.18					18#
<i>y y y y y y y y y y</i>	adjustable legs (seat height adjusts from	Adjustable	IL10R.A					18#
IL10	12-16")							
Se	Series 10 X-Brace Stacking Chair  Seat and back constructed of thermoset	Small	IL10X.12					14#
	plastic	Medium	IL10X.14					14#
	<ul> <li>Frame constructed of 18-gauge steel</li> <li>X-brace constructed of 18-gauge steel</li> </ul>	Large	IL10X.16					18#
	<ul> <li>Swivel-type steel glides or nylon glides</li> </ul>	Extra Large	IL10X.18					18#
	Available in four seat heights							
IL10								
		F	II 40DD 40					10"
	Series 10 Chair with Book Rack  Seat and back constructed of thermoset	Extra Large	IL10BR.18					18#
	plastic							
	Frame constructed of 18-gauge steel     Swivel-type steel glides or nylon glides							
	Swivel-type steel glides or nylon glides     Chrome plated solid wire rod bookrack							
IL10								
ILIO								
			A	lacksquare	•			

### **HOW TO ORDER**

Indicate the following information on order

- Quantity of each item.
   Model number, including options. See
   "How To Build a Model Number".
- 3. Any special service required.

Note: • The indicates that a choice is required.

 The absence of the indicates that no choice is required.

## **HOW TO BUILD A MODEL NUMBER**

- A Select basic model
- **B** Select frame color. Refer to color addendum at ki.com or in KI Price List or KI Fabrics & Finishes
- Select seat and back color. Refer to color addendum at ki.com or in KI Price List or KI Fabrics & Finishes binder.
- Select glide option. = Nylon glides = Standard steel glides
- Select carton code.

CTN = Ivy League optional cartoning
NP = Standard packaging
See list upcharge chart for carton pricing.

Model	List Upcharge Per Unit	Units /Carton
IL10R.12	\$6	4
IL10R.14	7	3
IL10R.16	10	2
IL10R.18	10	2
IL10R.A	6	4
IL10X.12	7	3
IL10X.14	7	3
IL10X.16	10	2
IL10X.18	10	2
IL10BR.18	10	2



# Ivy League<sup>™</sup> Classroom Furniture Series 10 Posture Chairs

Frei Excl	ight Huded
Exci	luded
D :	
Pric	
\$	85
	85
	87
	89
	99
\$	88
	88
	89
	97
\$	106

### SPECIAL SERVICES

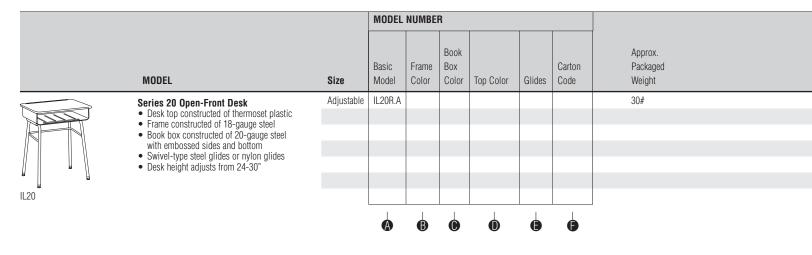
### **Special Carton Marking**

With specially marked information

N/C

**Shipping**Shipped **assembled f.o.b. Tupelo,** Mississippi 38804 factory. Freight class

# Ivy League™ Classroom Furniture Series 20 Open-Front Desk



### **HOW TO ORDER**

Indicate the following information on order

- 1. Quantity of each item.
- 2. Model number, including options. See "How To Build a Model Number".
- 3. Any special service required.

Note: • The indicates that a choice is required.

 The absence of the indicates that no choice is required.

### **HOW TO BUILD A MODEL NUMBER**

- A Select basic model.
- **B** Select frame color. Refer to color addendum at ki.com or in KI Price List or KI Fabrics & Finishes
- Select book box color. Refer to color addendum at ki.com or in KI Price List or KI Fabrics & Finishes binder.
- Select desk top color. Refer to color addendum at ki.com or in KI Price List or KI Fabrics & Finishes binder.
- Select glide option.

  NG = Nylon glides

= Standard steel glides

Select carton code.

CTN = Ivy League optional cartoning

NP = Standard packaging See list upcharge chart for carton pricing.

NA 1	List Upcharge	Units		
Model	Per Unit	/Carton		
IL20R.A	\$9	2		



# Ivy League™ Classroom Furniture Series 20 Open-Front Desk

Freight Excluded Pricing

\$ 150

### SPECIAL SERVICES

### **Special Carton Marking**

With specially marked information

N/C

**Shipping**Shipped **assembled f.o.b. Tupelo**, Mississippi 38804 factory. Freight class

# Ivy League™ Classroom Furniture Series 30 Lift-Lid Desk

			MODEL	NUMBE	R				
	MODEL	Size	Basic Model	Frame Color	Book Box Color	Top Color	Glides	Carton Code	Approx. Packaged Weight
	Series 30 Lift-Lid Desk  • Desk top constructed of thermoset plastic	Adjustable	IL30R.A						33#
L30	Frame constructed of 18-gauge steel Book box constructed of 20-gauge steel with embossed sides and bottom. Full-length hinge Swivel-type steel glides or nylon glides Desk height adjusts from 24-30"								
			A	<b>B</b>	•	•		•	

### **HOW TO ORDER**

Indicate the following information on order

- 1. Quantity of each item.
- Model number, including options. See "How To Build a Model Number".
- 3. Any special service required.

Note: • The indicates that a choice is required.

 The absence of the indicates that no choice is required.

### **HOW TO BUILD A MODEL NUMBER**

- A Select basic model.
- **B** Select frame color. Refer to color addendum at ki.com or in KI Price List or KI Fabrics & Finishes binder.
- Select book box color. Refer to color addendum at ki.com or in KI Price List or KI Fabrics & Finishes binder.
- Select desk top color. Refer to color addendum at ki.com or in KI Price List or KI Fabrics & Finishes binder.
- Select glide option.

  NG = Nylon glides

= Standard steel glides

Select carton code.

CTN = Ivy League optional cartoning

NP = Standard packaging See list upcharge chart for carton pricing.

	List Upcharge	Units		
Model	Per Unit	/Carton		
IL30R.A	\$9	2		



# Ivy League™ Classroom Furniture Series 30 Lift-Lid Desk

Freight Excluded Pricing

\$ 197

### SPECIAL SERVICES

### **Special Carton Marking**

With specially marked information

N/C

**Shipping**Shipped **assembled f.o.b. Tupelo**, Mississippi 38804 factory. Freight class

# Ivy League™ Classroom Furniture Series 40 Study Desk

			MODEL NUMBI	ER				
	MODEL	Size	Basic Model	Frame Color	Top Color	Glides	Carton Code	Approx. Packaged Weight
	Series 40 Study Desk	Extra Large with Book Basket	IL40R.30.BR					27#
	<ul> <li>Desk top constructed of thermoset plastic</li> <li>Frame constructed of 18-gauge steel</li> </ul>	Extra Large	IL40R.30.W0					25#
	Optional book basket constructed of 7mm solid wire rod     Swivel-type steel glides or nylon glides	Adjustable with Book Box	IL40R.A.BOX					27#
//    //		Adjustable with Book Basket	IL40R.A.BR					27#
	<ul> <li>Available in 30" height or with adjustable</li> </ul>	Adjustable	IL40R.A.WO					25#
y l	legs (desk height adjusts from 24-30")  Optional translucent book box							
IL40	Optional translucent book box							
	Series 40 ADA Desk	ADA with Book Box	IL40R.ADA.BOX					37#
<ul><li>Top 20x36.5"</li><li>Desk height Adjustable from 28"-34"</li></ul>	ADA with Book Basket	IL40R.ADA.BR					37#	
	Desk helynt Aujustable Holli 28 -34	Adjustable	IL40R.ADA.WO					35#
			A	lacksquare	•			

### **HOW TO ORDER**

Indicate the following information on order

- Quantity of each item.
   Model number, including options. See
   "How To Build a Model Number".
- 3. Any special service required.

Note: • The indicates that a choice is required.

 The absence of the indicates that no choice is required.

## **HOW TO BUILD A MODEL NUMBER**

- A Select basic model.
- **B** Select frame color. Refer to color addendum at ki.com or in KI Price List or KI Fabrics & Finishes binder.
- Select top color. Refer to color addendum at ki.com or in KI Price List or KI Fabrics & Finishes binder.
- Select glide option. = Nylon glides = Standard steel glides
- Select carton code.

CTN = Ivy League optional cartoning
NP = Standard packaging See list upcharge chart for carton pricing.

Model	List Upcharge Per Unit	Units /Carton
IL40R.30	\$18	1
IL40R.A	9	2
IL40R.ADA	15	2



# Ivy League<sup>™</sup> Classroom Furniture Series 40 Study Desk

Freight Excluded Pricing	
\$ 124	
102	
136	
136	
117	
\$ 170	
170	
152	

### SPECIAL SERVICES

### **Special Carton Marking**

With specially marked information

N/C

**Shipping**Shipped **assembled f.o.b. Tupelo,** Mississippi 38804 factory. Freight class

## Ivy League™ Classroom Furniture Series 50 Laminate Top Desk

				MODEL NUM	IBER			
	MODEL	Features	H x W	Basic Model	Frame Color	Top Color	Edge Color	Approx. Packaged Weight
	Series 50 Laminate Top Desk		20 x 30"	IL50.2030	BL	LKM	EBL	27#
	<ul> <li>Curve'd top for unlimited configurations</li> <li>7/8" Solid core top with 0.030" high pres-</li> </ul>		20 x 30"	IL50.2030NS	BL			27#
	sure laminate and phenolic backer surface		20 x 48"	IL50.2048	BL	LKM	EBL	40#
	<ul><li>Modesty panel</li><li>Security panels</li></ul>		20 x 48"	IL50.2048NS	BL			40#
IL50	Backpack hook							
	<ul><li>22-32" adjustable height</li><li>Vinyl edge standard</li></ul>							
	Optional book tray							
	• Ships k.d.							
	Series 50 Book Tray	Set of 4	20 x 30"	BT2030	BL			30#
	<ul> <li>16 Gauge steel w/hemmed front edge for strength</li> </ul>	Set of 4	20 x 48"	BT2048	BL			35#
IL50	<ul> <li>Attaches to standard desk with 6 screws</li> </ul>							
	<ul><li>included</li><li>Opening height is 4.25"</li></ul>							
	<ul> <li>Available in black finish only</li> </ul>							
				A	lacksquare	•		

### **HOW TO ORDER**

Indicate the following information on order

- 1. Quantity of each item.
- Model number, including options. See "How To Build a Model Number".
- 3. Any special service required.

Note: • The indicates that a choice is required.

 The absence of the indicates that no choice is required.

### **HOW TO BUILD A MODEL NUMBER**

- A Select basic model.
- **B** Select frame color. Refer to color addendum at ki.com or in KI Price List or KI Fabrics & Finishes binder.
- Select top color. Refer to color addendum at ki.com or in KI Price List or KI Fabrics & Finishes binder.
- Select edge color. Refer to color addendum at ki.com or in KI Price List or KI Fabrics & Finishes binder. Edge color offerings are based on edge style selections.

### INFORMATION

**Book Tray Cartoning**Book Trays are ordered and shipped per carton. 20 x 30 size ships 4 trays per carton and 20 x 48 size ships 4 trays per carton. Ordering two (2) BT2030 or two (2) BT2048 will result in 2 cartons shipped giving you 8 book trays.



# Ivy League<sup>™</sup> Classroom Furniture Series 50 Laminate Top Desk

Freight Excluded Pricing	
\$ 119	
154	
159	
199	
\$ 88	
138	

### SPECIAL SERVICES

### **Special Carton Marking**

With specially marked information

Shipping Shipped **k.d. f.o.b. Tupelo, Mississippi 38804** factory. Freight class #85.

## Ivy League™ Classroom Furniture Series 56 Combination Chair/Desk

			MODEL NUM	IBER					
	MODEL	Size	Basic Model	Frame Color	Seat & Back Color	Top Color	Glides	Carton Code	
IL56	Series 56 Combination Chair/Desk  Desk top, seat and back constructed of thermoset plastic  Frame constructed of 16-gauge steel  Optional book basket constructed of 7mm solid wire rod  Swivel-type steel glides or nylon glides  Available with angled top or flat top  Belly room is 15"	Extra Large Angled Top with Book Basket Extra Large Angled Top Extra Large Flat Top with Book Basket Extra Large Flat Top	IL56.18.BR IL56.18.WO IL56.18F.BR IL56.18F.WO						
	Angled Top to Flat Top Retrofit Kit     Includes 2 short spacers, 2 tall spacers, and 4 screws		ILD5661.SKA						
	Flat Top to Angled Top Retrofit Kit • Includes 4 screws		ILD5661.SKF						
			A	B	•	•		•	

### **HOW TO ORDER**

Indicate the following information on order

- 1. Quantity of each item.
- Model number, including options. See "How To Build a Model Number".
- 3. Any special service required.

Note: • The indicates that a choice is required.

 The absence of the indicates that no choice is required.

### **HOW TO BUILD A MODEL NUMBER**

- A Select basic model.
- **B** Select frame color. Refer to color addendum at ki.com or in KI Price List or KI Fabrics & Finishes
- Select seat and back color. Refer to color addendum at ki.com or in KI Price List or KI Fabrics & Finishes binder.
- Select top color. Refer to color addendum at ki.com or in KI Price List or KI Fabrics & Finishes binder.
- Select glide option.

  NG = Nylon glides

= Standard steel glides

Select carton code.

CTN = Ivy League optional cartoning

NP = Standard packaging See list upcharge chart for carton pricing.

Model	List Upcharge Per Unit	Units /Carton
IL56.18.BR	25	1
IL56.18F.BR	25	1
IL56.18.W0	13	2
IL56.18F.W0	13	2



## Ivy League<sup>™</sup> Classroom Furniture Series 56 Combination Chair/Desk

Approx. Packaged Weight	Freight Excluded Pricing
45#	\$ 201
43#	190
45#	215
43#	205
12#	\$ 15
4#	\$ 4

### SPECIAL SERVICES

### **Special Carton Marking**

With specially marked information

N/C

**Shipping**Shipped **assembled f.o.b. Tupelo,** Mississippi 38804 factory. Freight class

## Ivy League™ Classroom Furniture Series 58 Double-Entry Desk

			MODEL NU	MBER					
	MODEL	Size	Basic Model	Frame Color	Seat & Back Color	Top Color	Glides	Carton Code	
R	Series 58 Double-Entry Desk  • Desk top, seat and back constructed of	Extra Large with Book Basket Extra Large	IL58.18.BR IL58.18.W0						
	thermoset plastic  Base frame constructed of 11-gauge steel  Back frame constructed of 16-gauge steel  Optional book basket constructed of 7mm	Extra Largo	1200.10.110						
	solid wire rod  • Available without glides, with steel or nylon								
IL58	glides (shown with glides) • Belly room is 16"								
				B	•	•			

### **HOW TO ORDER**

Indicate the following information on order

- 1. Quantity of each item.
- Model number, including options. See "How To Build a Model Number".
- 3. Any special service required.

Note: • The indicates that a choice is required.

 The absence of the indicates that no choice is required.

### **HOW TO BUILD A MODEL NUMBER**

- A Select basic model.
- **B** Select frame color. Refer to color addendum at ki.com or in KI Price List or KI Fabrics & Finishes
- Select seat and back color. Refer to color addendum at ki.com or in KI Price List or KI Fabrics & Finishes binder.
- Select top color. Refer to color addendum at ki.com or in KI Price List or KI Fabrics & Finishes binder.
- select glides option.

NG = Nylon glides; add \$3 = Standard steel glides; add \$3 = No glide

Select carton code.

CTN = Ivy League optional cartoning

NP = Standard packaging See list upcharge chart for carton pricing.

Model	List Upcharge Per Unit	Units /Carton
L58.18	\$25	1



# Ivy League<sup>™</sup> Classroom Furniture Series 58 Double-Entry Desk

Approx. Packaged Weight	Frei Excl Pric	uded	
59#	\$	250	
57#		228	

### SPECIAL SERVICES

### **Special Carton Marking**

With specially marked information

N/C

**Shipping**Shipped assembled f.o.b. Tupelo, Mississippi 38804 factory. Freight class

## Ivy League™ Classroom Furniture Series 61 Combination Chair/Desk

			MODEL NUM	IRFR					
	MODEL	Size	Basic Model	Frame Color	Seat & Back Color	Top Color	Glides	Carton Code	
IL61	Series 61 Combination Chair/Desk  Desk top, seat and back constructed of thermoset plastic  Frame constructed of 16-gauge steel  Optional book basket constructed of 7mm solid wire rod  With steel or nylon glides  Available with flat top or an angled top  Belly room is 14"	Extra Large Angled Top with Book Basket Extra Large Angled Top Extra Large Flat Top with Book Basket Extra Large Flat Top	IL61.18.BR IL61.18.WO IL61.18F.BR IL61.18F.WO						
	Angled Top to Flat Top Retrofit Kit • Includes 2 short spacer, 2 tall spacers, and 4 screws		ILD5661.SKA						
	Flat Top to Angled Top Retrofit Kit Includes 4 screws Belly room is 14"		ILD5661.SKF						
			A	B	•	•			

### **HOW TO ORDER**

Indicate the following information on order

- 1. Quantity of each item.
- Model number, including options. See "How To Build a Model Number".
- 3. Any special service required.

Note: • The indicates that a choice is required.

 The absence of the indicates that no choice is required.

### **HOW TO BUILD A MODEL NUMBER**

- A Select basic model.
- **B** Select frame color. Refer to color addendum at ki.com or in KI Price List or KI Fabrics & Finishes
- Select seat and back color. Refer to color addendum at ki.com or in KI Price List or KI Fabrics & Finishes binder.
- Select top color. Refer to color addendum at ki.com or in KI Price List or KI Fabrics & Finishes binder.

= Standard steel glides

Select glide option.

NG = Nylon glides

Select carton code.

CTN = Ivy League optional cartoning

NP = Standard packaging See list upcharge chart for carton pricing.

Model	List Upcharge Per Unit	Units /Carton
IL61.18.BR	25	1
IL61.18F.BR	25	1
IL61.18.W0	13	2
IL61.18F.WO	13	2



## Ivy League<sup>™</sup> Classroom Furniture Series 61 Combination Chair/Desk

Approx. Packaged Weight	Freight Excluded Pricing
45#	\$ 207
43#	195
45#	222
43#	210
12#	\$ 15
4#	\$ 4

### SPECIAL SERVICES

### **Special Carton Marking**

With specially marked information

N/C

**Shipping**Shipped **assembled f.o.b. Tupelo,** Mississippi 38804 factory. Freight class

## Ivy League™ Classroom Furniture Series 90 Tablet Arm Chair

### MODEL NUMBER Seat & Basic Frame Back Carton MODEL Size Model Color Color Top Color Glides Code Extra Large Left-handed with Book Basket IL90.L.18.BR Series 90 Tablet Arm Chair Tablet arm, seat and back constructed of thermoset plastic Extra Large Left-handed IL90.L.18.W0 Extra Large Right-handed with Book Basket IL90.R.18.BR • Leg and back frame constructed of 18gauge steel Tablet support frame constructed of 16-Extra Large Right-handed IL90.R.18.WO gauge steel Optional book basket chrome plated solid wire rod • Swivel-type steel glides or nylon glides Available in right- and left-handed units Belly room is 14"

### **HOW TO ORDER**

Indicate the following information on order

- 1. Quantity of each item.
- 2. Model number, including options. See "How To Build a Model Number".
- 3. Any special service required.

Note: • The indicates that a choice is required.

 The absence of the indicates that no choice is required.

### **HOW TO BUILD A MODEL NUMBER**

- A Select basic model.
- B Select frame color. Refer to color addendum at ki.com or in KI Price List or KI Fabrics & Finishes
- Select seat and back color. Refer to color addendum at ki.com or in KI Price List or KI Fabrics & Finishes binder.
- Select top color. Refer to color addendum at ki.com or in KI Price List or KI Fabrics & Finishes binder.
- Select glide option.

= Nylon glides

= Standard steel glides

Select carton code.

**CTN** = lvy League optional cartoning = Standard packaging See list upcharge chart for carton pricing.

Model	List Upcharge Per Unit	Units /Carton
IL90.R.18	\$22	1
IL90.L.18	22	1



# Ivy League<sup>™</sup> Classroom Furniture Series 90 Tablet Arm Chair

Approx. Packaged Weight	Freight Excluded Pricing		
34#	\$ 183		
32#	167		
34#	183		
32#	167		

### SPECIAL SERVICES

### **Special Carton Marking**

With specially marked information

N/C

**Shipping**Shipped **assembled f.o.b. Tupelo**, Mississippi 38804 factory. Freight class

# Ivy League™ Classroom Furniture Series ST Stools

### MODEL NUMBER Approx. Frame Carton Packaged MODEL Size Model Color Seat Color Code Weight ILST.18 13# Small Series ST Stool Seat constructed of thermoset plastic Frame constructed of 19-gauge steel Swivel-type steel glides or nylon glides Available in three seat heights Medium ILST.24 14# Large ILST.30 15#

### **HOW TO ORDER**

Indicate the following information on order

- 1. Quantity of each item.
- 2. Model number, including options. See "How To Build a Model Number".
- 3. Any special service required.

Note: • The indicates that a choice is required.

 The absence of the indicates that no choice is required.

### **HOW TO BUILD A MODEL NUMBER**

- A Select basic model.
- **B** Select frame color.

Refer to color addendum at ki.com or in KI Price List or KI Fabrics & Finishes

- Select seat color. Refer to color addendum at ki.com or in KI Price List or KI Fabrics & Finishes binder.
- Select glide option. = Nylon glides
- Select carton code.

CTN = Ivy League optional cartoning
NP = Standard packaging See list upcharge chart for carton pricing.

= Standard steel glides

Model	List Upcharge /Unit	Units /Carton
ILST.18	8	1
ILST.24	8	1
ILST.30	8	1
ILST.18	4	2
ILST.24	4	2
ILST.30	4	2



# Ivy League<sup>™</sup> Classroom Furniture Series ST Stools

Freight Excluded Pricing

68

69

70

### SPECIAL SERVICES

### **Special Carton Marking**

With specially marked information

N/C

**Shipping**Shipped assembled f.o.b. Tupelo, Mississippi 38804 factory. Freight class

## Ivy League™ Classroom Furniture Series TC Teacher's Chairs

				MODEL NUM	BER			
		MODEL	Size	Basic Model	Frame Color	Seat & Back Color	Carton Code	Approx. Packaged Weight
		Series TC Teacher's Chair	Extra Large with Arms	ILTCC.18.WA				29#
9		<ul> <li>Seat and back constructed of thermoset plastic</li> </ul>	Extra Large without Arms	ILTCC.18.WO				23#
		Frame constructed of 18-gauge steel     Casters are 2" diameter						
		Available with or without arms						
da 	∰ de							
IL	TC							
				A	B	•	•	•

### **HOW TO ORDER**

Indicate the following information on order

- Quantity of each item.
   Model number, including options. See
   "How To Build a Model Number".
- 3. Any special service required.

Note: • The indicates that a choice is required.

 The absence of the indicates that no choice is required.

### **HOW TO BUILD A MODEL NUMBER**

- A Select basic model.
- **B** Select frame color. Refer to color addendum at ki.com or in KI Price List or KI Fabrics & Finishes
- Select seat and back color. Refer to color addendum at ki.com or in KI Price List or KI Fabrics & Finishes binder.
- Select carton code.

CTN = Ivy League optional cartoning
NP = Standard packaging See list upcharge chart for carton pricing.

Model	List Upcharge Per Unit	Units /Carton
ILTCC.18/WA	\$22	1
ILTCC.18/WO	11	2



## Ivy League<sup>™</sup> Classroom Furniture Series TC Teacher's Chairs

Freight Excluded Pricing

\$ 154

128

### SPECIAL SERVICES

### **Special Carton Marking**

With specially marked information

N/C

**Shipping**Shipped **assembled f.o.b. Tupelo**, Mississippi 38804 factory. Freight class

# Ivy League<sup>™</sup> Plus Classroom Furniture General Information



Series 10 Posture Chair (ILP10BR.18)



Series TC Teacher's **Chair with Arms** (ILPTCC.18)

Features		
18-gauge steel frame	•	
ABS plastic seat and back	•	•
16-gauge steel frame		•
Book basket option	•	
Adjustable height	•	

### CHAIRS - Plus Series 10 and Plus Series TC

### Frame

Chrome-plated 18-gauge, 1" o.d., nonswaged steel tubing

### Seat & Back

Contoured, solid, molded ABS plastic attached to frame with screws and threaded metal inserts.

### Glides - Plus Series 10

Swivel-type steel glides. Optional swivel-type nylon glides

### Casters - Plus Series TC

2" diameter dual-wheel type.

### Underseat Bookrack - Plus Series 10

Chrome plated 9.5mm dia. solid steel wire with four solid 8mm dia. wire crossbraces. Attached with two 3/16" high strength steel rivets in rear legs. Measures 13" x 16".



# Ivy League™ Plus Classroom Furniture General Information

INFORMATION

**Warranty**See Terms for general information.

## Ivy League™ Plus Classroom Furniture Series 10 - Posture Chairs

			MODEL NU	MBER					
	MODEL	Size	Basic Model	Frame Color	Seat & Back Color	Glides	Carton Code	Approx. Packaged Weight	
	Series 10 Chair	Small	ILP10R.12					10#	
	Seat and back constructed of ABS plastic     Frame constructed of 18-gauge steel	Medium	ILP10R.14					10#	
	Frame constructed of 18-gauge steel     Swivel-type steel glides or nylon glides     Available in four seat heights or with	Large	ILP10R.16					13#	
$/\!\!/$ $\mathbb{N}$	Available in four seat heights or with adjustable legs (seat height adjusts from	Extra Large	ILP10R.18					13#	
	12-16")	Adjustable	ILP10R.A					13#	
IJ IP10	8								
IF IU									
	Series 10 Chair with Book Rack	Extra Large	ILP10BR.18					13#	
M	Seat and back constructed of ABS plastic     Frame constructed of 10 gauge steel								
	Frame constructed of 18-gauge steel     Swivel-type steel glides or nylon glides     Chrome plated solid wire rod bookrack								
	Chrome plated solid wire rod bookrack								
ID40	8								
IP10									
			A	B	•	•			

### **HOW TO ORDER**

Indicate the following information on order

- Quantity of each item.
   Model number, including options. See "How To Build a Model Number".
- 3. Any special service required.

Note: • The indicates that a choice is required.

 The absence of the indicates that no choice is required.

### HOW TO BUILD A MODEL NUMBER

- A Select basic model.
- **B** Select frame color. Refer to color addendum at ki.com or in KI Price List or KI Fabrics & Finishes
- Select seat and back color. Refer to color addendum at ki.com or in KI Price List or KI Fabrics & Finishes binder.
- Select glide option. = Nylon glides = Standard steel glides
- Select carton code.

CTN = Ivy League optional cartoning
NP = Standard packaging See list upcharge chart for carton pricing.

Model	List Upcharge Per Unit	Units /Carton
ILP10R.12	\$6	4
ILP10R.14	7	3
ILP10R.16	10	2
ILP10R.18	10	2
ILP10BR.18	10	2
ILP10R.A	6	4



# Ivy League™ Plus Classroom Furniture Series 10 - Posture Chairs

Freight Excluded Pricing	
\$ 85	
85	
87	
89	
99	
\$ 106	

### SPECIAL SERVICES

### **Special Carton Marking**

With specially marked information

N/C

**Shipping**Shipped **assembled f.o.b. Tupelo,** Mississippi 38804 factory. Freight class

### Ivy League™ Plus Classroom Furniture Series TC -Teacher's Chairs

### MODEL NUMBER Seat & Approx. Basic Back Carton Packaged MODEL Size Model Color Code Weight ILPTCC.18.WA 23# Extra Large with Arms Series TC Teacher's Chair Series To Teacher's Chair Seat and back constructed of ABS plastic Frame constructed of 18-gauge steel Casters are 2" diameter Available with or without arms Armrests molded from firm plastic foam Extra Large without Arms | ILPTCC.18.WO 17# with black poly finish

### **HOW TO ORDER**

Indicate the following information on order

- 1. Quantity of each item.
- 2. Model number, including options. See "How To Build a Model Number".
- 3. Any special service required.

Note: • The indicates that a choice is required.

 The absence of the indicates that no choice is required.

### **HOW TO BUILD A MODEL NUMBER**

- A Select basic model.
- **B** Select frame color. Refer to color addendum at ki.com or in KI Price List or KI Fabrics & Finishes
- Select seat and back color. Refer to color addendum at ki.com or in KI Price List or KI Fabrics & Finishes binder.
- Select carton code.

**CTN** = Ivy League optional cartoning **NP** = Standard packaging See list upcharge chart for carton pricing.

Model	List Upcharge Per Unit	Units /Carton
ILPTCC.18/WA	\$22	1
ILPTCC.18/W0	11	2



## Ivy League<sup>™</sup> Plus Classroom Furniture Series TC -Teacher's Chairs

Freight Excluded Pricing

\$ 154

128

### SPECIAL SERVICES

### **Special Carton Marking**

With specially marked information

N/C

**Shipping**Shipped **assembled f.o.b. Tupelo**, Mississippi 38804 factory. Freight class

### Ivy League™ Max Classroom Furniture

General Information



Series 56 Combination Chair/Desk (ILM56.18.BR)



Series 58 Double-Entry Sled Base Desk(ILM58.18.BR)



Series 61 Combination Chair/Desk (ILM61.18)



Series 66 Combination Chair/Desk (ILM66.18)



Series 90 Tablet Arm Chair (ILM90.18)

### Features

reatures					
18-gauge steel frame					•
ABS plastic seat and back	•	•	•	•	•
Thermoset plastic top	•	•	•	•	•
16-gauge steel frame	•		•	•	
16-gauge frame with 11-gauge base		•			
Book basket option	•	•	•	•	•

### COMBINATION CHAIR/DESK - Max Series 56, 61, 66

### Frame

Chrome-plated 16-gauge, 1" o.d. side and back. Legs are 16-gauge, 1-1/4" o.d. Series 61 and Series 66 have a support brace of chrome plated 16-gauge, 1" o.d. steel tubing.

### Seat & Back

Contoured, solid, molded ABS plastic attached to frame with screws and threaded metal inserts.

### Top

Solid, molded thermoset plastic with rounded edges with pencil groove. 18"  $\times$  24"  $\times$  5/8". Angled or flat options.

### Glides

Swivel-type steel glides. Nylon optional.

### Underseat Book Basket

Chrome plated 7mm dia. solid steel wire attached with four 3/16" high strength steel rivets to underside of chair frame. 11" L x 12"

W x 8.5" H

### DOUBLE-ENTRY SLED BASE DESK -Max Series 58

### **Base Frame**

Chrome-plated 11-gauge, 1-1/8" o.d. steel tubing.

### Back Frame

Chrome-plated 16-gauge, 1" o.d. steel tubing.

### Seat & Back

Contoured, solid, molded ABS plastic attached to frame with screws and threaded metal inserts.

### Top

Solid, molded thermoset plastic with rounded edges with pencil groove. 18" x 24" x 5/8".

### Glides

Steel or nylon glides available. Four glides per unit.

### Underseat Book Basket

Chrome plated 7mm dia. solid steel wire

attached with four 3/16" high strength steel rivets to underside of chair frame. 11" L x 12" W x 8.5" H.

### TABLET ARM CHAIR - Max Series 90

### Frame

Chrome-plated 18-gauge, 1" o.d. steel tubing. Tablet arm support frame is 16-gauge, 1" o.d. steel tubing

### Seat & Back

Contoured, solid, molded ABS plastic attached to frame with screws and threaded metal inserts.

### **Tablet Arm**

Contoured 5/8" thick, solid, molded thermoset plastic attached to frame with screws. Left- or right-handed units. 14" x 19" x 26".

### Glides

Swivel-type steel glides. Optional swivel-type nylon glides.

### Underseat Book Rack

Chrome plated 9.5mm dia. solid steel wire

with four solid 8mm dia. wire crossbraces. Attached with two 3/16" high strength steel rivets in rear legs. Measures 13" x 16".



# Ivy League<sup>™</sup> Max Classroom Furniture General Information

INFORMATION

**Warranty**See Terms for general information.

## Ivy League™ Max Classroom Furniture Series 56 Combination Chair/Desk

	MODEL		MODEL NUMBER						
		Size	Basic Model	Frame Color	Seat & Back Color	Top Color	Glides	Carton Code	
	Series 56 Combination Chair/Desk	Extra Large Angled Top with Book Basket	ILM56.18.BR						
	<ul> <li>Desk top constructed of thermoset plastic</li> <li>Seat and back constructed of ABS plastic</li> </ul>	Extra Large Angled Top	ILM56.18.W0						
	<ul> <li>Frame constructed of 16-gauge steel</li> </ul>	Extra Large Flat Top with Book Basket	ILM56.18F.BR						
	<ul> <li>Optional book basket constructed of 7mm solid wire rod</li> </ul>	Extra Large Flat Top	ILM56.18F.W0						
	Swivel-type steel glides or nylon glides								
Available with flat top or angled top									
M56									
	Angled Top to Flat Top Retrofit Kit		ILD5661.SKA						
	<ul> <li>Includes 2 short spacers, 2 tall spacers, and 4 screws</li> </ul>								
	anu 4 sutws								
	Flat Top to Angled Top Retrofit Kit		ILD5661.SKF						
	• Includes 4 screws								
			A	B					

### **HOW TO ORDER**

Indicate the following information on order

- 1. Quantity of each item.
- 2. Model number, including options. See "How To Build a Model Number".
- 3. Any special service required.

Note: • The indicates that a choice is required.

 The absence of the indicates that no choice is required.

### **HOW TO BUILD A MODEL NUMBER**

- A Select basic model.
- **B** Select frame color. Refer to color addendum at ki.com or in KI Price List or KI Fabrics & Finishes
- Select seat and back color. Refer to color addendum at ki.com or in KI Price List or KI Fabrics & Finishes binder.
- Select top color. Refer to color addendum at ki.com or in KI Price List or KI Fabrics & Finishes
- Select glide option.

  NG = Nylon glides

= Standard steel glides

binder.

Select carton code.

CTN = Ivy League optional cartoning

NP = Standard packaging See list upcharge chart for carton pricing.

Model	List Upcharge Per Unit	Units /Carton
ILM56.18.BR	25	1
ILM56.18F.BR	25	1
ILM56.18.W0	13	2
ILM56.18F.W0	13	2



# Ivy League™ Max Classroom Furniture Series 56 Combination Chair/Desk

Approx. Packaged Weight	Freight Excluded Pricing
39#	\$ 201
37#	190
39#	215
37#	205
12#	\$ 15
4#	\$ 4

### SPECIAL SERVICES

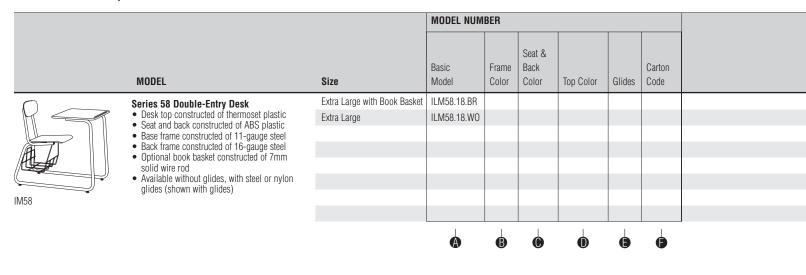
### **Special Carton Marking**

With specially marked information

N/C

**Shipping**Shipped **assembled f.o.b. Tupelo,** Mississippi 38804 factory. Freight class

## Ivy League™ Max Classroom Furniture Series 58 Double-Entry Desk



### **HOW TO ORDER**

Indicate the following information on order

- 1. Quantity of each item.
- 2. Model number, including options. See "How To Build a Model Number".
- 3. Any special service required.

Note: • The indicates that a choice is required.

 The absence of the indicates that no choice is required.

### **HOW TO BUILD A MODEL NUMBER**

- A Select basic model.
- **B** Select frame color. Refer to color addendum at ki.com or in KI Price List or KI Fabrics & Finishes
- Select seat and back color. Refer to color addendum at ki.com or in KI Price List or KI Fabrics & Finishes binder.
- Select top color. Refer to color addendum at ki.com or in KI Price List or KI Fabrics & Finishes binder.
- Select glide option.

= Nylon glides; add \$3 = Standard steel glides; add \$3 = No glide

Select carton code.

**CTN** = lvy League optional cartoning = Standard packaging See list upcharge chart for carton pricing.

Model	List Upcharge Per Unit	Units /Carton	
LM58.18	\$25	1	



# Ivy League<sup>™</sup> Max Classroom Furniture Series 58 Double-Entry Desk

53# \$ 250 51# 228	Approx. Packaged Weight	Freight Excluded Pricing
51# 228	53#	\$ 250
	51#	228

### SPECIAL SERVICES

### **Special Carton Marking**

With specially marked information

N/C

**Shipping**Shipped **assembled f.o.b. Tupelo**, Mississippi 38804 factory. Freight class

## Ivy League<sup>™</sup> Max Classroom Furniture Series 61 Combination Chair/Desk

			MODEL NUMBER						
	MODEL	Size	Basic Model	Frame Color	Seat & Back Color	Top Color	Glides	Carton Code	
	Series 61 Combination Chair/Desk	Extra Large Angled Top with Book Basket	ILM61.18.BR						
	<ul> <li>Desk top constructed of thermoset plastic</li> <li>Seat and back constructed of ABS plastic</li> </ul>	Extra Large Angled Top	ILM61.18.W0						
	<ul> <li>Frame constructed of 16-gauge steel</li> </ul>	Extra Large Flat Top with Book Basket	ILM61.18F.BR						
	<ul> <li>Optional book basket constructed of 7mm solid wire rod</li> </ul>	Extra Large Flat Top	ILM61.18F.W0						
//	With steel or nylon glides								
/	<ul> <li>Available with flat top or angled top</li> </ul>								
<u>⊌</u> M61									
	Angled Top to Flat Top Retrofit Kit		ILD5661.SKA						
	<ul> <li>Includes 2 short spacer, 2 tall spacers, and</li> </ul>								
	4 screws								
	Flat Top to Angled Top Retrofit Kit		ILD5661.SKF						
	<ul> <li>Includes 4 screws</li> </ul>								
			A	B					

### **HOW TO ORDER**

Indicate the following information on order

- 1. Quantity of each item.
- Model number, including options. See "How To Build a Model Number".
- 3. Any special service required.

Note: • The indicates that a choice is required.

 The absence of the indicates that no choice is required.

### **HOW TO BUILD A MODEL NUMBER**

- A Select basic model.
- **B** Select frame color. Refer to color addendum at ki.com or in KI Price List or KI Fabrics & Finishes
- Select seat and back color. Refer to color addendum at ki.com or in KI Price List or KI Fabrics & Finishes binder.
- Select top color. Refer to color addendum at ki.com or in KI Price List or KI Fabrics & Finishes binder.
- Select glide option.

  NG = Nylon glides

= Standard steel glides

Select carton code.

CTN = Ivy League optional cartoning

NP = Standard packaging See list upcharge chart for carton pricing.

Model	List Upcharge Per Unit	Units /Carton
ILM61.18.BR	25	1
ILM61.18F.BR	25	1
ILM61.18.W0	13	2
ILM61.18F.W0	13	2



# Ivy League<sup>™</sup> Max Classroom Furniture Series 61 Combination Chair/Desk

Approv	Freight
Approx. Packaged	Freight Excluded
Weight	Pricing
40#	\$ 207
38#	195
40#	222
38#	210
12#	\$ 15
4#	\$ 4

### SPECIAL SERVICES

### **Special Carton Marking**

With specially marked information

N/C

**Shipping**Shipped **assembled f.o.b. Tupelo,** Mississippi 38804 factory. Freight class

## Ivy League™ Max Classroom Furniture Series 90 Tablet Arm Chair

### MODEL NUMBER Seat & Basic Back Carton MODEL Model Color Top Color Glides Code ILM90.L.18.BR Extra Large Left-handed with Book Basket Series 90 Tablet Arm Chair Desk top constructed of thermoset plastic Seat and back constructed of ABS plastic Extra Large Left-handed ILM90.L.18.W0 Extra Large Right-handed with Book Basket ILM90.R.18.BR • Leg and back frame constructed of 18gauge steel Tablet support frame constructed of 16-Extra Large Right-handed ILM90.R.18.W0 gauge steel Optional book basket chrome plated solid wire rod • Swivel-type steel glides or nylon glides Available in right- and left-handed units Belly room is 14" ₿

### **HOW TO ORDER**

Indicate the following information on order

- 1. Quantity of each item.
- 2. Model number, including options. See "How To Build a Model Number".
- 3. Any special service required.

Note: • The indicates that a choice is required.

 The absence of the indicates that no choice is required.

### **HOW TO BUILD A MODEL NUMBER**

- A Select basic model.
- B Select frame color. Refer to color addendum at ki.com or in KI Price List or KI Fabrics & Finishes
- Select seat and back color. Refer to color addendum at ki.com or in KI Price List or KI Fabrics & Finishes binder.
- Select top color. Refer to color addendum at ki.com or in KI Price List or KI Fabrics & Finishes binder.
- Select glide option.

= Nylon glides

= Standard steel glides

Select carton code.

**CTN** = lvy League optional cartoning = Standard packaging See list upcharge chart for carton pricing.

Model	List Upcharge Per Unit	Units /Carton	
ILM90.R.18	\$22	1	
ILM90.L.18	22	1	



## Ivy League<sup>™</sup> Max Classroom Furniture Series 90 Tablet Arm Chair

Approx. Packaged Weight	Freight Excluded Pricing			
28#	\$ 183			
26#	167			
28#	183			
26#	167			

### SPECIAL SERVICES

### **Special Carton Marking**

With specially marked information

N/C

**Shipping**Shipped **assembled f.o.b. Tupelo**, Mississippi 38804 factory. Freight class

# Index

Model No.	Description	Page	Model No.	Description	Page
1090/LFL	Unupholstered - Armless and Tablet Arm: Dorsal® 1090 Unupholstered Chairs	46	ESDEBR	Double-Entry Desks: Standard Top Double-Entry Desk with Book Rack	28
1090/LTLFL	Unupholstered - Oversized and Laptop Tablet Arm: Dorsal® 1090 Unupholstered Chairs	48	ESDTA	Compact Double-Entry Desks: Standard Top Compact Double-Entry Desk	30
1090U/LFL/B	Upholstered - Armless and Tablet Arm: Dorsal® 1090 Upholstered Chairs	50	ESDTABR	Compact Double-Entry Desks: Standard Top Compact Double-Entry Desk with Book Rack	30
1090U/LTLFL/B	Upholstered - Oversized and Laptop Tablet Arm: Dorsal®	52	ETL	Legs and Accessories: Leg Set	42
	1090 Upholstered Chairs		IL10BR.18	Series 10 Posture Chairs: Series 10 Chair with Book Rack	64
360DP/AR	Dorsal® Seat: 360° Dorsal® Auto Height, Auto Return Seat	10	IL10R.12	Series 10 Posture Chairs: Series 10 Chair	64
360DP/SS	Dorsal® Seat: 360° Dorsal® Standard Swivel Seat	10	IL10X.12	Series 10 Posture Chairs: Series 10 X-Brace Stacking Chair	64
360PBR	Accessories: Plastic Book Box	14	IL20R.A	Series 20 Open-Front Desk: Series 20 Open-Front Desk	66
360TP/AR	Torsion® Seat: 360° Torsion® Auto Height, Auto Return	6	IL30R.A	Series 30 Lift-Lid Desk: Series 30 Lift-Lid Desk	68
	Seat		IL40R.30.BR	Series 40 Study Desk: Series 40 Study Desk	70
360TP/SS	Torsion® Seat: 360° Torsion® Standard Swivel Seat	6	IL40R.ADA.BOX	Series 40 Study Desk: Series 40 ADA Desk	70
360W/AR	Wood Seat: 360° Wood Auto Height, Auto Return Seat	12	IL50.2030	Series 50 Laminate Top Desk: Series 50 Laminate Top Desk	72
360W/SS	Wood Seat: 360° Wood Standard Swivel Seat	12	IL56.18.BR	Series 56 Combination Chair/Desk: Series 56 Combination	74
360WBR	Accessories: Wire Book Rack	14		Chair/Desk	
45.0037	Unupholstered - Armless and Tablet Arm: Book Rack	46	IL58.18.BR	Series 58 Double-Entry Desk: Series 58 Double-Entry Desk	76
45.0037	Unupholstered - Oversized and Laptop Tablet Arm: Book Rack	48	IL61.18.BR	Series 61 Combination Chair/Desk: Series 61 Combination Chair/Desk	78
45.0037	Upholstered - Armless and Tablet Arm: Book Rack	50	IL90.L.18.BR	Series 90 Tablet Arm Chair: Series 90 Tablet Arm Chair	80
45.0037	Upholstered - Oversized and Laptop Tablet Arm: Book Rack	52	ILD5661.SKA	Series 56 Combination Chair/Desk: Angled Top to Flat Top	74
BT2030	Series 50 Laminate Top Desk: Series 50 Book Tray	72		Retrofit Kit	
DSD	Unupholstered: Dorsal® Student Desk-Unupholstered	58	ILD5661.SKA	Series 61 Combination Chair/Desk: Angled Top to Flat Top	78
DSDU/B	Upholstered: Dorsal® Student Desk-Upholstered	56		Retrofit Kit	
E1860/A	Rectangular Tables	36	ILD5661.SKA	Series 56 Combination Chair/Desk: Angled Top to Flat Top	94
E36R/A	Round Tables	38		Retrofit Kit	
E36S/A	Square Tables	38	ILD5661.SKA	Series 61 Combination Chair/Desk: Angled Top to Flat Top	98
E424/A	Quarter (1/4) Round Tables	40		Retrofit Kit	
E4872K/A	Kidney Shape Tables	40	ILD5661.SKF	Series 56 Combination Chair/Desk: Flat Top to Angled Top	74
E624/A	Sixth (1/6) Round Tables	40		Retrofit Kit	
EBB	Accessories: Book Box	32	ILD5661.SKF	Series 61 Combination Chair/Desk: Flat Top to Angled Top	78
EBH	Legs and Accessories: Book Bag Hook	42		Retrofit Kit	
EC12	Chairs: Chair	18	ILD5661.SKF	Series 56 Combination Chair/Desk: Flat Top to Angled Top	94
EDADA	Desks: Laminate Top ADA Desk	24	II DECCA OVE	Retrofit Kit	00
ELD22	Desks: High Pressure Laminate Top Desk	20	ILD5661.SKF	Series 61 Combination Chair/Desk: Flat Top to Angled Top	98
ELDA	Desks: High Pressure Laminate Top Desk	22	ILM56.18.BR	Retrofit Kit	0.4
ELDD3L22	Two-Student Tables: High Pressure Laminate Top Two- Student Table	26		Series 56 Combination Chair/Desk: Series 56 Combination Chair/Desk	94
ELDE	Double-Entry Desks: High Pressure Laminate Top Double- Entry Desk	28	ILM58.18.BR ILM61.18.BR	Series 58 Double-Entry Desk: Series 58 Double-Entry Desk Series 61 Combination Chair/Desk: Series 61 Combination	96 98
ELDEBR	Double-Entry Desks: High Pressure Laminate Top Double	28		Chair/Desk	
	Entry-Desk with Book Rack		ILM90.L.18.BR	Series 90 Tablet Arm Chair: Series 90 Tablet Arm Chair	100
ELDTA	Compact Double-Entry Desks: Laminate Top Compact	30	ILP10BR.18	Series 10 - Posture Chairs: Series 10 Chair with Book Rack	88
	Double-Entry Desk		ILP10R.12	Series 10 - Posture Chairs: Series 10 Chair	88
ELDTABR	Compact Double-Entry Desks: Laminate Top Compact Double-Entry Desk with Book Rack	30	ILPTCC.18.WA ILST.18	Series TC -Teacher's Chairs: Series TC Teacher's Chair Series ST Stools: Series ST Stool	90 82
EMT.ENBL	Accessories: Mouse Tray	32	ILTCC.18.WA	Series TC Teacher's Chairs: Series TC Teacher's Chair	84
EPB	Legs and Accessories: Plastic Book Box	42			
ERD22	Desks: Rezilyte Top Desk	20			
ERDA	Desks: Rezilyte Top Desk	22			
ERDD3L22	Two-Student Tables: Rezilyte Top Two-Student Table	26			
ERDE	Double-Entry Desks: Rezilyte Top Double-Entry Desk	28			
ERDEBR	Double-Entry Desks: Rezilyte Top Double Entry-Desk with Book Rack	28			
ESD22	Desks: Standard Top Desk	20			
ESDA	Desks: Standard Top Desk	22			
ESDD3L22	Two-Student Tables: Standard Top Two-Student Table	26			
ESDE	Double-Entry Desks: Standard Top Double-Entry Desk	28			

Index



### You make the rules. We make the rest.®

Of course KI solutions work better for you. They're made for you. No one pays more attention to customer needs than we do. We don't design our furniture to win awards (even though it does). We don't rely on one-size-fits-all solutions (even though they would make our life easier). We find out what the market needs. And, we make it. The same applies to our service, distribution...everything we do. KI solutions work, because we're working for you.

KI 1330 Bellevue Street P.O. Box 8100 Green Bay, Wisconsin 54302-8100 1-800-424-2432 www.ki.com

KI is a registered trademark of Krueger International, Inc. Working for You is a registered trademark of Krueger International, Inc.

© 2007 KI All Rights Reserved. Litho in USA. Code KI-11386R2/KI/TP/907